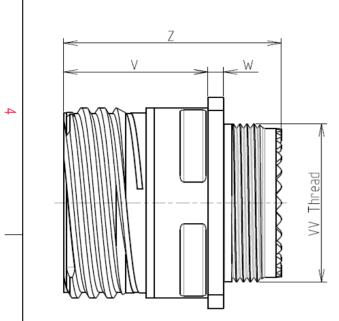
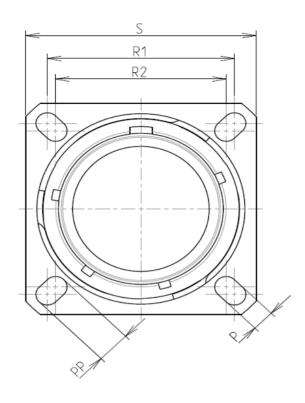

т	۵	п –	п	D	0







LAYOUT SHOWN AS

Keying Shown as example

## CHARACTERISTICS

-Salt Spray

BASIC SERIES:

SHELL SIZE : 13

SHELL TYPE : Square Flange Receptacle

PLATING : K = Passivated

Н

CONTACT TYPE : Standard Crimp Contact

-Mass

ယ

 $\sim$ 

-Standard : Based on MIL-DTL-38999 Series III

-Shell Material : Stainless Steel -Shell Plating : Passivated -Insulator : Thermoplastic -Contacts : Copper Alloy -Seals & Grommet : Silicon Elastomer -Contact Plating : Gold over copper Alloy 0.8µm minimum -Durability : 500 Mating cycles -Delivered with Souriau contacts and Accessories : -65°C to +200°C -Temperature Range

: 500 hours

: 38.32 g ± 10%

8D 0

G

13

Κ

08

Ρ

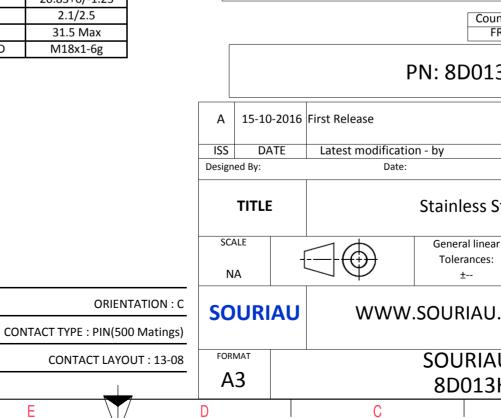
F

С

Connector dimension		
Dim	Nominal	
Р	3.25±0.2	
PP	4.93±0.2	
R1	23.01	
R2	20.62	
S	28.6±0.3	
V	20.83+0/-1.25	
W	2.1/2.5	
Z	31.5 Max	
VV THREAD	M18x1-6g	

Е

SOURIAU shall not be liable for due to a use of the Products the Specifications issued by either (professional recomment



	Φ		A		_
					4
AS EXA	AMPLE				3
s whic er of t ndatio untry FR	non-conformit th does not co he Parties or b n, technical n Jurisd	mply with by a third par			2
					-
		CUSTOME	R DRAWING	MOD N°	
Steel Receptacle 8D series					
ar :			PROJECT		
			59	perty of	1
This document is the property of SOURIAU it must not be reproduced or communicated without permission					
	DRG N°			SHEET	
SK0	8PC-C			1/2	J
	В		А		

		۵	<del>ار</del> (	m	D	0
		Contact Layout				Panel Cutor
4	×	$ \begin{array}{c} & & & \\ & & & & \\ & & & & \\ & & & & \\ & & & & \\ & & & & \\ & & & & \\ & & & & \\ & & & & \\ & & & & \\ & & & & \\ & & & & \\ & & & & \\ & & & & \\ & & & & \\ & & & & \\ & & & & \\ & & & & \\ & & $			A	SQUARE FLANGE RECEPTACLE (TYPE 0) REAR MOUNTING
	Com posi IC A B C C D C C C C C C C C C C C C C C C N C N	Uion D  X-axis (mm)  Y-axis (mm)    4  +.065 (1.65)  +.157 (3.99)    8  +.170 (4.32)  +.000 (0.00)    20  +.120 (3.05) 120 (3.05)    20 120 (3.05) 170 (4.32)    E 120 (3.05) 120 (3.05)    5 170 (4.32)  +.000 (0.00)    6 065 (1.65)  +.157 (3.99)			<u>م</u>	ØT.
သ	size no. co	mber of Size Service Contact Supersedes ntacts contacts rating location 8 20 I All MS20051-8				Dim ØA ØAA R1 ØT
						SOURIAU shall not be liable for an due to a use of the Products wl the Specifications issued by either o
2						(professional recommenda Countr FR PN: 8D013
					A 15-10-20 ISS DATE Designed By:	16 First Release Latest modification - by Date:
_ <u>_</u>					SCALE NA	Stainless Ste General linear Tolerances: ±
					FORMAT A3	U WWW.SOURIAU.C SOURIAU 8D013K
	Н	G	F	E	D	

