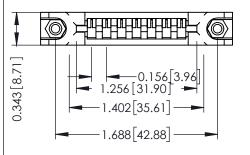
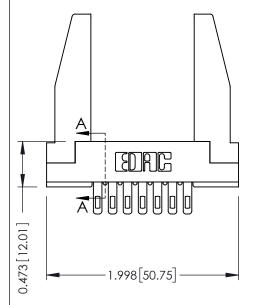
**Mounting Option** In-Line Card Guides **Contact Detail** 

Wire Hole .087x.013(2.21x0.33) - Tail LG=.282(7.16) .156 [3.96] Contact Spacing x .200 [5.08] Row Spacing

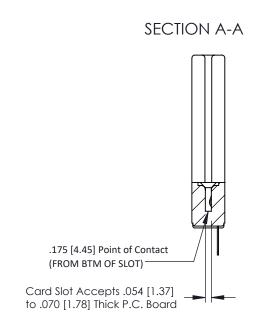






## **See Accompanying Pages for:**

- **Contact Bend Details**
- **Mounting Options**



307 / 357 Card Edge Connector Part Number: 357-007-505-178



307 ENG MASTER J.LEE DATE: AUG. 11/09 NTS SHEET 1 OF 3 307 Assembly



