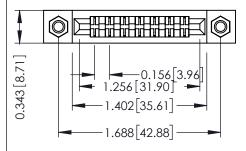
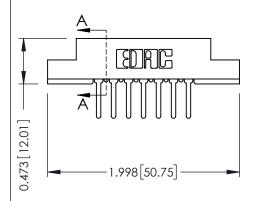
Mounting Option
M3-0.5 Metric Threaded Inserts

**Contact Detail** 

PC Tail .046x.013(1.17x0.33) - Tail LG=.358(9.09) .156 [3.96] Contact Spacing x .200 [5.08] Row Spacing THIS IS A C.A.D. GENERATED DRAWING DO NOT MAKE MANUAL REVISIONS TO MAS

ORIGINAL





## **See Accompanying Pages for:**

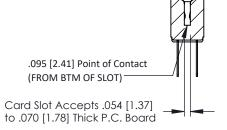
- Contact Bend Details
- Mounting Options

## SECTION A-A

307 ENG MASTER

DATE: AUG. 11/09

SHEET 1 OF 3



307 / 357 Card Edge Connector Part Number: 357-014-422-207		ACAD REFERENCE NO	
		DRAWN:	J.LEE
		CHECKED:	
EDAC INC	THESE DRAWINGS AND SPECIFICATIONS ARE THE PROPERTY OF EDAC INC.,AND SHALL NOT BE REPRODUCED,OR COPIED OR USED AS THE BASIS FOR THE MANUFACTURE OR SALE OF APPARATUS WITHOUT WRITTEN PERMISSION.	SCALE:	NTS
I A II II ORONIO, ONIARIO		DRAWING	NUMBER
OUR CONNECTION TO QUALITY & SERVICE		3	07 Assembly



