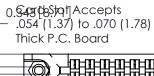
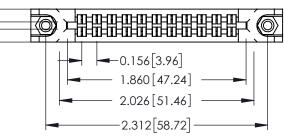
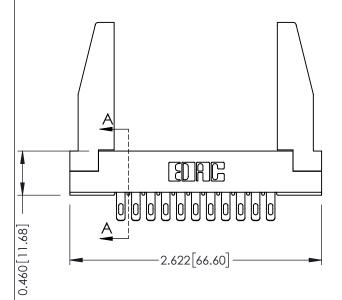
Mounting Option 78-In-Line Card Guides **Contact Detail**

555-Extender Board Bend (Code 500 Contacts) .156 [3.96] Contact Spacing x .140 [3.56] Row Spacing







See Accompanying Page for: Mounting Options

305 / 315 / 355 Card Edge Connector
Part Number: 315-022-555-278

YOUR CONNECTION TO QUALITY & SERVICE

	ACAD REFERENCE NO. 305 ENG MASTER		
	DRAWN: J.LEE	DATE: SEF	PT. 21/09
	CHECKED:	HECKED: DATE:	
	SCALE: NTS	SHEET '	1 OF 2
)	DRAWING NUMBER		ISSUE
	305 Assembly		1

0.295[7.49] Card Slot 0.090[2.29] Point of Contact

