## **Mounting Option** 108-#4-40 Unified Threaded Inserts 0.343[8.71] Card Slot Accepts .054 (1.37) to .070 (1.78) Thick P.C. Board <del>--</del>0.156[3.96]

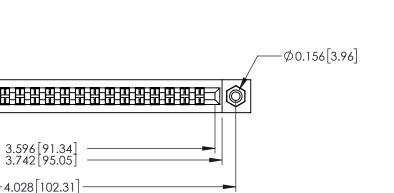
**Contact Detail** 

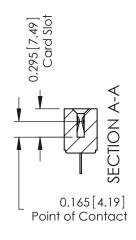
420-P.C. Tail .046x.015(1.17x0.38) - Tail LG.=.213(5.41) .156 [3.96] Contact Spacing with Single Centreline Row

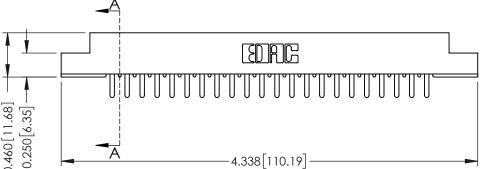
THIS IS A C.A.D. GENERATED DRAWING DO NOT MAKE MANUAL REVISIONS TO MASTER.



ISSUE NUMBER ORIGINAL







**See Accompanying Pages for: Mounting Options** 

**EDAC INC** TORONTO, ONTARIO CANADA YOUR CONNECTION TO QUALITY & SERVICE

306 / 316 / 356 Card Edge Connector

Part Number: 356-022-420-108

THESE DRAWINGS AND SPECIFICATIONS ARE THE PROPERTY OF EDAC INC., AND SHALL NOT BE REPRODUCED, OR COPIED OR USED AS THE BASIS FOR THE MANUFACTURE OR SALE OF APPARATUS WITHOUT WRITTEN PERMISSION.

	ACAD REFERENCE NO.	306 ENG MASTER
	DRAWN: J.LEE	DATE: SEPT. 14/09
	CHECKED:	DATE:
	SCALE: NTS	SHEET 1 OF 2
	DRAWING NUMBER	ISSUE
	306 Assembly	1

