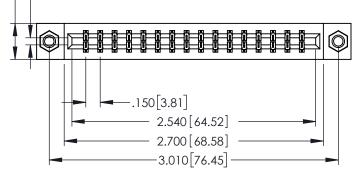
Mounting Option

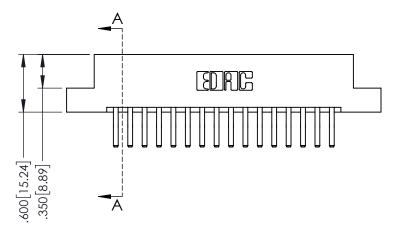
07-M3-0.5 Metric Threaded Inserts

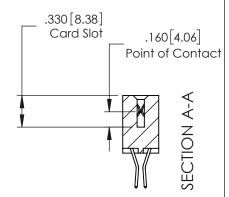
Contact Detail

560-Extender Board Bend (Code 523 Contacts) .150 [3.81] Contact Spacing x .200 [5.08] Row Spacing









379 Series Card Edge Connector Part Number: 379-032-560-207

See Accompanying Page for: Bend Detail

Mounting Options

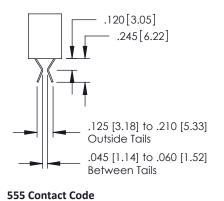
YOUR CONNECTION TO QUALITY & SERVICE

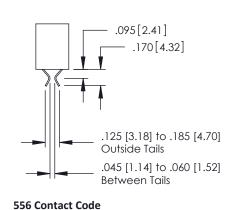
J.LEE DATE: OCT. 14/09 SHEET 1 OF 3 NTS 379 Assembly

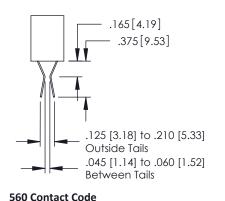
ACAD REFERENCE NO. 379 ENG MASTER



1







379 Series Card Edge	e Connector
Contact Bend Detai	I

YOUR CONNECTION TO QUALITY & SERVICE

CANADA

WITHOUT WRITTEN PERMISSION.

	ACAD REFERENCE NO	10. 379 ENG MASTER			
	DRAWN: J.LEE	DATE: OCT. 14/09			
	CHECKED:	DATE:			
	SCALE: NTS	SHEET 2 OF 3			
ED	DRAWING NUMBER	ISSUE			

379 Assembly

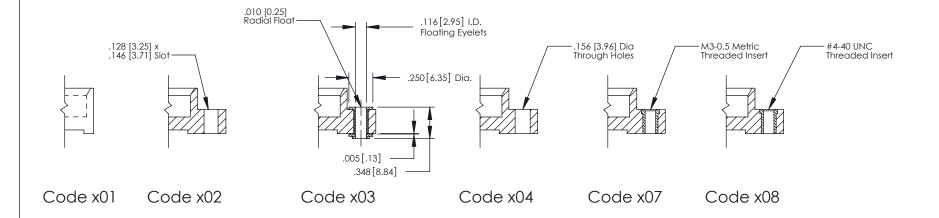
THIS IS A C.A.D. GENERATED DRAWING DO NOT MAKE MANUAL REVISIONS TO MASTER



1220F MOMBER

ORIGINAL

1



379 Series Card Edge Connector Mounting Options		ACAD REFERENCE NO. 379 ENG MASTER			
		DRAWN:	J.LEE	DATE: OCT. 14/09	
		CHECKED:		DATE:	
	THESE DRAWINGS AND SPECIFICATIONS	SCALE:	NTS	SHEET :	3 OF 3
	TORONTO, ONTARIO CANADA CONNECTION TO QUALITY & SERVICE TORONTO, ONTARIO SHALL NOT BE REPRODUCED, OR COPIED OR USED AS THE BASIS FOR THE MANUFACTURE OR SALE OF APPARATUS WITHOUT WRITTEN PERMISSION.	DRAWING	NUMBER		ISSUE
YOUR CONNECTION TO (MANUFACTURE OR SALE OF APPARATUS	3	379 Assembly	