Mounting Option
#4-40 Unified Threaded Inserts

Contact Detail

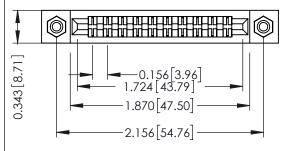
Extender Board Bend (Code 520 Contacts)
.156 [3.96] Contact Spacing x .200 [5.08] Row Spacing

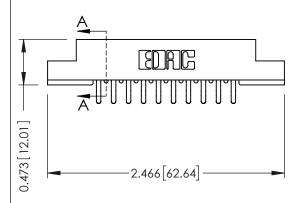
DO NOT MAKE MANUAL REVISIONS TO MAST

ER. C

ISSUE NUMBER

ORIGINAL





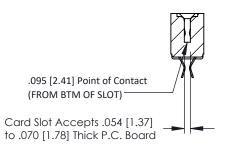
See Accompanying Pages for:

- Contact Bend Details
- Mounting Options

SECTION A-A

307 ENG MASTER
DATE: AUG. 11/09

SHEET 1 OF 3



J.LEE

307 Assembly

NTS

307 / 357 Card Edge Connector			AC
Part Number: 357-020-556-208			DF
FUIT NUTTIDET. 337-020-336-208			СН
	EDAC INC	THESE DRAWINGS AND SPECIFICATIONS ARE THE PROPERTY OF EDAC INCAND	SC
	TORONTO, ONTARIO	SHALL NOT BE REPRODUCED, OR COPIED OR LISED AS THE BASIS FOR THE	DF
YOUR CONNECTION TO	QUALITY & SERVICE	MANUFACTURE OR SALE OF APPARATUS WITHOUT WRITTEN PERMISSION.	



