

SPECIFICATIONS:

ELECTRICAL:

INSULATION RESISTANCE:

DIELECTRIC WITHSTANDING VOLTAGE:

5 GOhms MIN. 1000 VAC FOR 1 MIN

WORKING VOLTAGE:

250V

OPERATING TEMPERATURE: POWER CONTACT RESISTANCE:

-55°C TO +125°C 2.0 mOhms MAX.

POWER CONTACT AMPERAGE:

SEE P/N KEY

MECHANICAL:

4.5 Kg MAX. CONTACT INSERTION FORCE: 0.3 Kg MIN. CONTACT SEPARATION FORCE:

MATERIALS:

CONTACTS: COPPER ALLOY, GOLD FLASH

INSULATOR:

PBT UL94V-0 RATED 230°C PROCESS TEMP.

SHELL: HARDWARE: NICKEL PLATED STEEL NICKEL PLATED BRASS

681M3W3K203LYYY

0 = 40 AMP POWER // STANDARD PCB TAILS 1 = 40 AMP POWER // 2.22mm PCB TAILS

2 = 20 AMP POWER // STANDARD PCB TAILS

0 = NO HARDWARE 1 = 0.098" CN PCB SIDE

2 = 0.236" CN PCB SIDE

3 = 0.236" CN MATING SIDE

4 = 0.237" BOARDLOCK PCB SIDE

5 = 0.224" BOARDLOCK PCB SIDE

1 = GOLD FLASH -

ROHS COMPLIANT



THESE DRAWINGS AND SPECIFICATIONS ARE THE PROPERTY OF NorComp AND SHALL NOT BE REPRODUCED, COPIED OR USED AS THE BASIS FOR THE MANUFACTURE OR SALE OF APPARATUS WITHOUT WRITTEN PERMISSION.

DESCRIPTION: POWER - VERTICAL - FEMALE - MACHINED

DRAWN: M. SIGMON

DATE:

07/19/2013

UNITS = inches [mm]

DO NOT SCALE FROM DRAWING SCALE: SHEET

> NTS DWG NO.

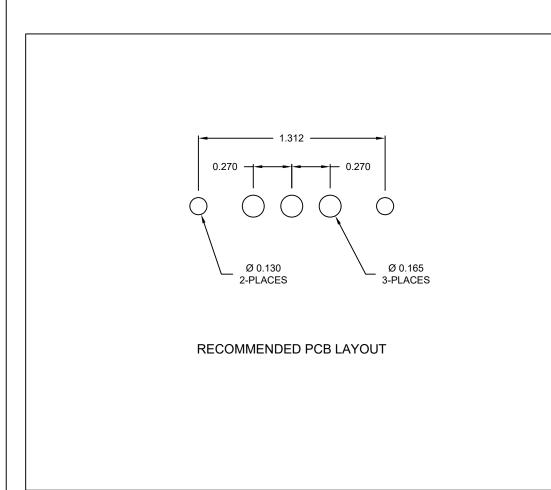
1 681M3W3K203LYYY

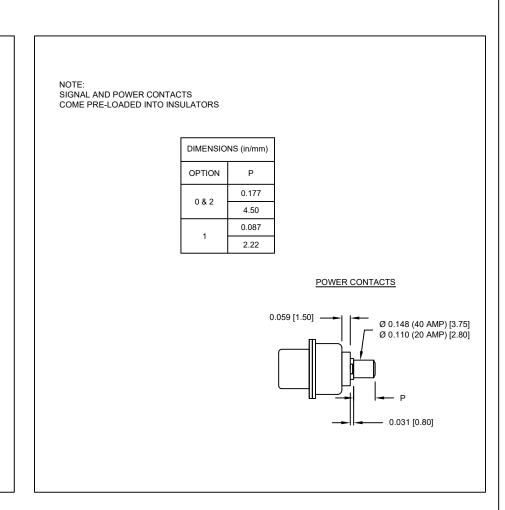
3

REV

NorComp

DESCRIPTION: POWER - VERTICAL - FEMALE - MACHINED





RoHS COMPLIANT

M

THESE DRAWINGS AND SPECIFICATIONS ARE THE PROPERTY OF NorComp AND SHALL NOT BE REPRODUCED, COPIED OR USED AS THE BASIS FOR THE MANUFACTURE OR SALE OF APPARATUS WITHOUT WRITTEN PERMISSION.

DRAWN:
M. SIGMON

DATE:

DATE: 07/19/2013 UNITS = inches [mm]

DO NOT SCALE FROM DRAWING

DWG NO.

NorComp

SCALE: SHEET OF NTS 2 3

681M3W3K203LYYY

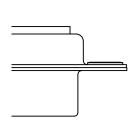
REV

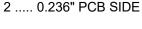
ALL CLINCH-NUTS ARE 4-40 INTERNAL THREADS

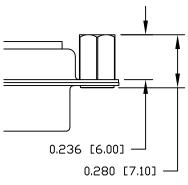
TOLERANCE:

ALL DIMENSIONS ARE ±0.010

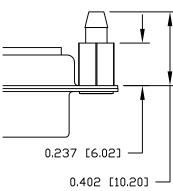
0 NO HARDWARE



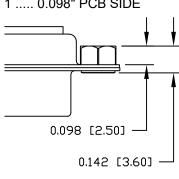




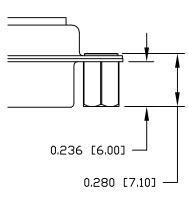
4 0.237" PCB SIDE



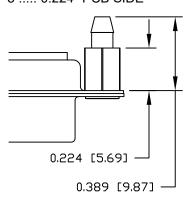
1 0.098" PCB SIDE



3 0.236" MATING SIDE



5 0.224" PCB SIDE



RoHS COMPLIANT



DRAWN: M. SIGMON

DATE: 07/19/2013 UNITS = inches [mm]

DO NOT SCALE FROM DRAWING

SCALE:

SHEET 3 NTS

3

REV

NorComp DWG NO. 681M3W3K203LYYY