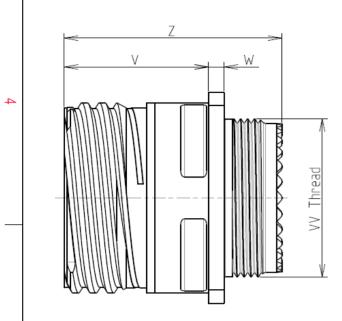
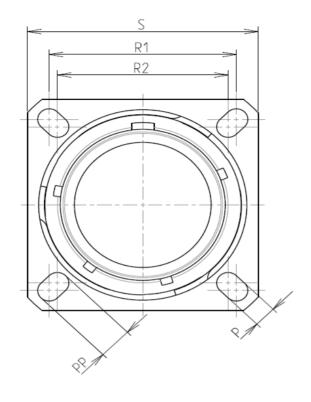
–	1 71		







LAYOUT SHOWN AS

Keying Shown as example

CHARACTERISTICS

ယ

 \sim

-Mass

BASIC SERIES:

SHELL SIZE : 11

SHELL TYPE : Square Flange Receptacle

PLATING : Z = Black Zinc Nickel

Н

CONTACT TYPE : Standard Crimp Contact

-Standard : Based on MIL-DTL-38999 Series III

-Shell Material	: Aluminium			
-Shell Plating	: Black Zinc Nickel			
-Insulator	: Thermoplastic			
-Contacts	: Copper Alloy			
-Seals & Grommet	: Silicon Elastomer			
-Contact Plating	: Gold over copper Alloy $0.8 \mu m$ minimum			
-Durability	: 500 Mating cycles			
-Delivered with Souriau contacts and Accessories				
-Temperature Range	65℃ to +175℃			
-Salt Spray	: 500 hours			

: 11.76 g ± 10%

8D 0

G

11

Ζ

35

Ρ

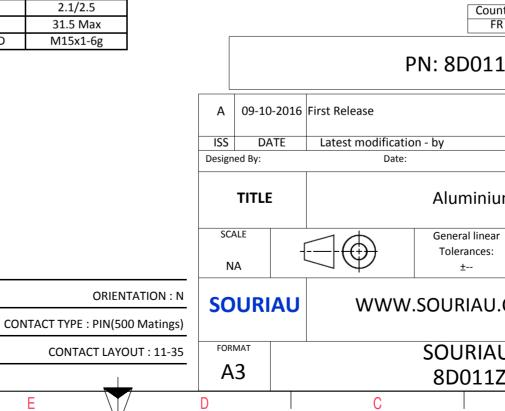
F

Ν

Connector dimension				
Dim	Nominal			
Р	3.25±0.2			
PP	4.93±0.2			
R1	20.62			
R2	18.26			
S	26.2±0.3			
V	20.83+0/-1.25			
W	2.1/2.5			
Z	31.5 Max			
VV THREAD	M15x1-6g			

Е

SOURIAU shall not be liable for due to a use of the Products the Specifications issued by either (professional recomment



	σ		A				
					4		
AS EXA	AMPLE				3		
s whic er of t	non-conformit ch does not co he Parties or b on, technical n	mply with	I				
untry FR	y Jurisdiction & Control List Not Listed						
1Z35PN							
		CUSTO	MER DRAWING	MOD N°			
um Receptacle 8D series							
ar :		NPRI	DS / PROJECT				
	859 1 This document is the property of 1						
J.COM it must not be reproduced or communicated without permission							
	UDRG N° SHEET						
Z3.	5PN-C	I		1/2]		
	В		А				

		۵	וד		D	0
		Contact Layout				Panel Cutou
4	-×($ \begin{array}{c} & & & & \\ & & & & \\ & & & & \\ & & & & \\ & & & $			٨	SQUARE FLANGE RECEPTACLE (TYPE 0) REAR MOUNTING
	2 +.085 (2.16) 3 +.138 (3.51) 4 +.138 (3.51) 5 +.085 (2.16) 6 +.000 (0.00)	Contacts Location Y-axis V-axis Y-axis Y-axis (mm) Contact Y-axis Y-axis (mm) (mm) +.146 (3.71) 8 138 (3.51) 045 (1.14) +.118 (3.00) 9 138 (3.51) 045 (1.14) 045 (1.14) 10 008 (2.16) +.118 (3.00) 045 (1.14) 11 +.009 (0.00) +.056 (1.62) 118 (3.00) 12 +.049 (1.24) 035 (0.89) 118 (3.00) - - -			£ ∑	
	Shell Arrangement Nu size no. co	pplicable to MIL-DTL-38999 only) mber of Size Service Contact Supersedes notacts contacts rating location 13 22D M All MS27526-35				\ØA
ω						Dim ØA ØAA R1 ØT
						SOURIAU shall not be liable for any due to a use of the Products whi the Specifications issued by either of (professional recommendati
N						Country FR
						PN: 8D011Z
					ISS DAT	-
					Designed By: TITLE	Date: Aluminium
_					SCALE NA	General linear Tolerances: ±
					SOURIA	WWW.SOURIAU.C
					FORMAT A3	SOURIAU 8D011Z3
	Н	G	F	E	D	C

