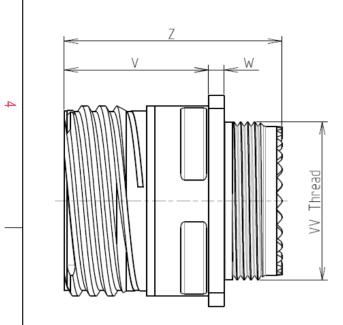
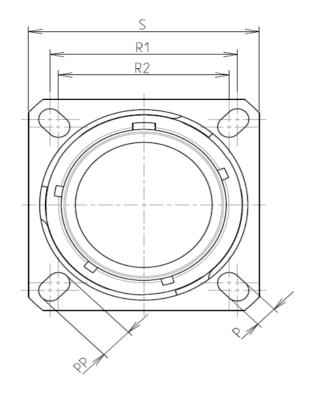
<u> </u>	دی ا	 111	







LAYOUT SHOWN AS

Keying Shown as example

## CHARACTERISTICS

ယ

 $\sim$ 

-Mass

BASIC SERIES:

SHELL SIZE : 15

Н

SHELL TYPE : Square Flange Receptacle

CONTACT TYPE : Standard Crimp Contact

PLATING : W = Olive drab Cadmium

-Standard : Based on MIL-DTL-38999 Series III

-Shell Material	: Aluminium			
-Shell Plating	: Olive drab Cadmium			
-Insulator	: Thermoplastic			
-Contacts	: Copper Alloy			
-Seals & Grommet	: Silicon Elastomer			
-Contact Plating	: Gold over copper Alloy $0.8 \mu m$ minimum			
-Durability	: 500 Mating cycles			
-Delivered with Souriau contacts and Accessories				
-Temperature Range	-65°C to +175°C			
-Salt Spray	: 500 hours			

: 27.06 g ± 10%

8D 0

G

15

W

97

В

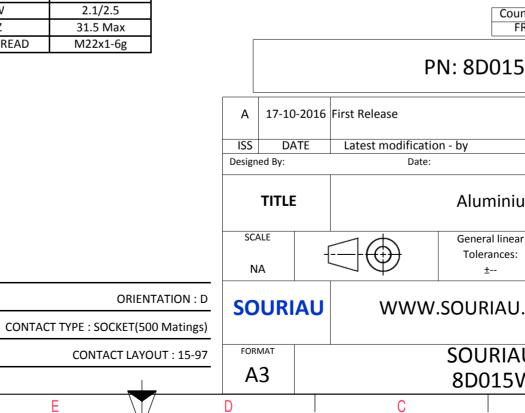
F

D

Connector dimension			
Dim	Nominal		
Р	3.25±0.2		
PP	4.39±0.2		
R1	24.61		
R2	23.01		
S	31±0.3		
V	20.83+0/-1.25		
W	2.1/2.5		
Z	31.5 Max		
VV THREAD	M22x1-6g		

Е

SOURIAU shall not be liable for due to a use of the Products the Specifications issued by either (professional recommend



	σ		A			
					4	
S EXA	AMPLE				3	
whice er of t idatic untry R	non-conformit ch does not co che Parties or b on, technical n Jurisd	mply with by a third par	ty		2	
				MOD N°		
		CUSTOME	R DRAWING			
um	n Receptacle 8D series					
ar			PROJECT			
			<b>59</b> cument is the prop	perty of	1	
.COM SOURIAU it must not be reproduced or communicated without permission						
U I	DRG N°	I		SHEET		
	7BD-C			1/2		
	В		А			

r	т	Q	н т	m	D	0
		Contact Layout				Panel Cutou
4		$\begin{array}{c} & & & \\ & & & & \\ & & & \\ & & & & \\ & & & & \\ & & & & \\ & & & & \\ & & & & \\ & & & & \\ & & & & \\ & & & & \\ & & &$			Â	SQUARE FLANGE RECEPTACLE (TYPE 0) REAR MOUNTING
	B +.178	m)  (mm)  ID  (mm)  (mm)    (1.65)  +234 (5.64)  G  -207 (5.26)  -095 (2.41)    (4.52)  +.178 (4.52)  H  -234 (5.94)  +.066 (1.65)    (5.84) 023 (0.58)  J 178 (4.52)  +.178 (4.52)    (4.52) 178 (4.52)  K 065 (1.65)  +.234 (5.94)				
ω	Shell Arrangeme size no. 15 -97	ent  Number of contacts  Size contacts  Service rating  Contact location  Supersed    4  16  I  C,G,L,M  MS20052-    8  20  I  All others  MS20052-				Dim ØA ØAA R1 ØT
	F					SOURIAU shall not be liable for any due to a use of the Products wh
N						the Specifications issued by either of (professional recommendati
					A 17-10-20	PN: 8D015W
					ISS DATE Designed By: TITLE	Latest modification - by Date: Aluminium
					SCALE NA SOURIA	General linear Tolerances: ±
				-	FORMAT A3	SOURIAU 8D015W9
	Н	G	F	E	D	C

