Mounting Option
#4-40 Unified Threaded Inserts

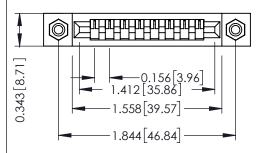
Contact Detail

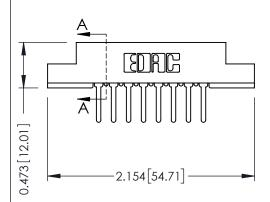
PC Tail .046x.013(1.17x0.33) - Tail LG=.358(9.09) .156 [3.96] Contact Spacing x .200 [5.08] Row Spacing THIS IS A C.A.D. GENERATED DRAWING DO NOT MAKE MANUAL REVISIONS TO MAS

ER.

133UL NUMBER

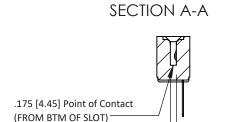
ORIGINAL





See Accompanying Pages for:

- Contact Bend Details
- Mounting Options



307 ENG MASTER
DATE: AUG. 11/09

SHEET 1 OF 3

Card Slot Accepts .054 [1.37] to .070 [1.78] Thick P.C. Board

307 / 357 Card Edge Connector Part Number: 357-008-527-108			ACAD REFERENCE NO.		
			DRAWN:	J.LEE	
			CHECKED):	
EDAC INC TORONTO, ONTA	C INC	THESE DRAWINGS AND SPECIFICATIONS	SCALE:	NTS	
		ARE THE PROPERTY OF EDAC INC.,AND SHALL NOT BE REPRODUCED,OR COPIED OR USED AS THE BASIS FOR THE	DRAWING	NUMBER	_
	& SERVICE	MANUFACTURE OR SALE OF APPARATUS	3	07 Assembly	



