Mounting Option
M3-0.5 Metric Threaded Inserts

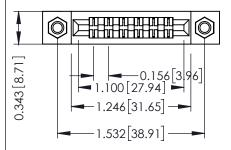
Contact Detail

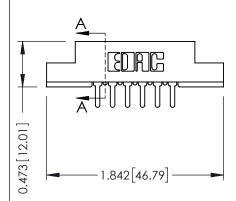
PC Tail .046x.013(1.17x0.33) - Tail LG=.213(5.41) .156 [3.96] Contact Spacing x .200 [5.08] Row Spacing THIS IS A C.A.D. GENERATED DRAWING
DO NOT MAKE MANUAL REVISIONS TO MAS

ER.

1220F NOWBER

ORIGINAL





See Accompanying Pages for:

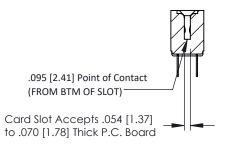
- Contact Bend Details
- Mounting Options

SECTION A-A

307 ENG MASTER

DATE: AUG. 11/09

SHEET 1 OF 3



307 / 357 Card Edge Connector				ACAD REFERENCE NO.	
Part Number: 307-012-420-207			DRAWN:	J.LEE	
			CHECKED:		
	EDAC INC	THESE DRAWINGS AND SPECIFICATIONS ARE THE PROPERTY OF EDAC INCAND	SCALE:	NTS	
	TORONTO, ONTAR	OR USED AS THE BASIS FOR THE	DRAWING	NUMBER	
OUR CONNECTION TO	CANADA QUALITY & SERV	MANUFACTURE OR SALE OF APPARATUS ICE WITHOUT WRITTEN PERMISSION.	30	7 Assembly	

