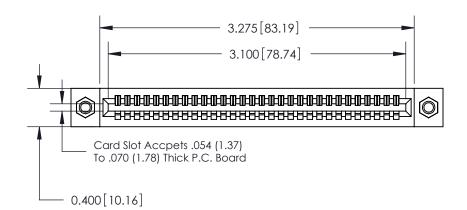
Mounting Option

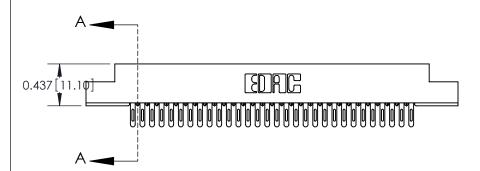
07-M3-0.5 Metric Threaded Inserts

Contact Detail

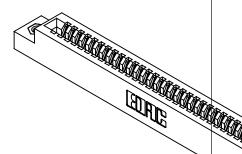
500-Wire Hole .050x.013(1.27x0.33) - Tail LG.=.220(5.59)

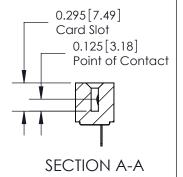
.100 [2.54] Contact Spacing x .140 [3.56] Row Spacing











341/391 Series Card Edge Connector Part Number: 341-030-500-107

YOUR CONNECTION TO QUALITY & SERVICE

| DRAWN: J.LEE DATE: SEPT. 0 | | | |
|----------------------------|----------------|-------|--------|
| | CHECKED: | DATE: | |
| | SCALE: NTS | SHEET | 1 OF 3 |
| D | DRAWING NUMBER | | ISSUE |
| | 341 Assembly | | 1 |

341 ENG MASTER

Contact Bend Details Mounting Options

See Accompanying Pages for:

Features and Specifications

DRIGINAL

1

Bend Detail







Mounting Options



| 341/391 Series Card Edge C | ACAD REFERENCE NO. 341 ENG MASTER | | | | |
|--------------------------------|---|--------------------------|---------|--------|--|
| Bend Detail and Mounting | DRAWN: J.LEE | DATE: SEPT. 03/09 | | | |
| bend bendi and Moorning Ophons | | CHECKED: | DATE: | | |
| EDAC INC | TORONTO, ONTARIO CANADA ARE THE PROPERTY OF EDAC INC.,AND SHALL NOT BE REPRODUCED,OR COPIED OR USED AS THE BASIS FOR THE MANUFACTURE OF SALE OF APPARATUS | SCALE: NTS | SHEET 2 | 2 OF 3 | |
| | | DRAWING NUMBER | | ISSUE | |
| | | 341 Assembly | | 1 | |

ISSUE NUME

ORIGINA

Features

- UL Recognized
- .100 (2.54) Contact Spacing x .140 (3.56) Row Spacing
- Accepts .062 (1.57) Nominal Thickness P.C. Board
- Low Profile Insulator Body .437 (12.01)
- Contact Termination Options include P.C. Tail, Wire Hole, and Extender Board Bends
- Single or Dual Row Configurations
- Variety of Mounting Options
- Accepts Between Contact and In-Contact Polarizing Keys

Specifications

- Insulator Material: Thermoplastic Polyester, UL 94V-0
- Contact Material: Copper, Nickel, Tin Alloy CA-725
- Contact Plating: Gold on the Mating Area, Tin on the Contact Tails, Nickel Underplate
- Current Rating: 3 Amperes Continuous
- Contact Resistance: 10 Milliohms Maximum
- Dielectric Withstanding Voltage: 1200 V AC rms at Sea Level Between Adjacent Contacts
- Insulation Resistance: 5000 Megohms Minimum
- Operating Temperature: -65 to +105 Degrees C
- Insertion Force: 16 oz (4.45 N) Maximum per Contact Pair when Tested with a .070 (1.78) Thick Gauge
- Withdrawal Force: 1 oz (0.28 N) Minimum per Contact Pair when Tested with a .054 (1.37) Thick Gauge

| 341/391 Series Card Edae C | 341/391 Series Card Edge Connector | | ACAD REFERENCE NO. 341 ENG MASTER | | | | |
|--------------------------------------|------------------------------------|---------|-----------------------------------|-----------|-----------|--|--|
| Features and Specifications | | DRAWN: | J.LEE | DATE: SEF | PT. 03/09 | | |
| redivies and specifications | editires and specifications | | CHECKED: | | DATE: | | |
| EDAC INC | THESE DRAWINGS AND SPECIFICATIONS | SCALE: | NTS | SHEET : | 3 OF 3 | | |
| TORONTO, ONTARIO | OR USED AS THE BASIS FOR THE | DRAWING | NUMBER | | ISSUE | | |
| YOUR CONNECTION TO QUALITY & SERVICE | | 3 | 41 Assembly | | 1 | | |