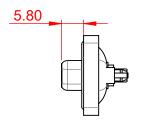


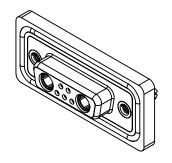
| TOLERANCE<br>UNLESS OTHERWISE<br>SPECIFIED |       |  |  |
|--|-------|--|--|
| .X   | ±0.25 |  |  |
| .XX  | ±0.13 |  |  |
| .XXX                                       | ±0.05 |  |  |

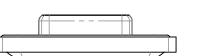
THIS IS A C.A.D. GENERATED DRAWING DO NOT MAKE MANUAL REVISIONS TO MASTER.



ISSUE NUMBER ORIGINAL







## NOTES:

MATERIAL:

HOUSING: THERMOPLASTIC POLYESTER, UL94V-0

SHELL: STEEL, NICKEL PLATED

CONTACT: COPPER ALLOY, 5µ GOLD PLATING

OPERATING TEMPERATURE: -55°C ~ 125°C

SIGNAL CONTACT CURRENT RATING: 5A PER CONTACT

SIGNAL CONTACT RESISTANCE: 10mΩ MAX. INSULATOR RESISTANCE: 5000MΩ min.

**DIELECTRIC** 

WITHSTANDING VOLTAGE: 1000V AC rms

THIS SERIES FULLY CONFORMS TO THE EUROPEAN UNION DIRECTIVES 2011/65/EU FOR RoHS COMPLIANCY.





EDAC INC TORONTO, ONTARIO CANADA

THESE DRAWINGS AND SPECIFICATIONS ARE THE PROPERTY OF EDAC INC..AND SHALL NOT BE REPRODUCED,OR COPIED OR USED AS THE BASIS FOR THE MANUFACTURE OR SALE OF APPARATUS WITHOUT WRITTEN PERMISSION.

|  | SW REFERENCE NO.: 628 C         | OMBO ASSEMBLY      |
|--|---------------------------------|--------------------|
|  | DRAWN: C.B                      | DATE: JAN. 01/2019 |
|  | CHECKED:                        | DATE:              |
|  | SCALE: (IN C.A.D. 1:1)          | SHEET 1 OF 4       |
|  | DRAWING NUMBER: 628W7W2 124 1ND |                    |

DRAWING NUMBER: 628W7W2-124-1ND ISSUE PART NUMBER: 628W7W2-124-1ND

TOLERANCE UNLESS OTHERWISE SPECIFIED

.X ±0.25 .XX ±0.13 .XXX ±0.05

THIS IS A C.A.D. GENERATED DRAWING DO NOT MAKE MANUAL REVISIONS TO MASTER.



ISSUE NUMBER (1) ORIGINAL

00 2W2





00000





3W3

3WK3

7W2

11W1

9W4



13W3

0......0



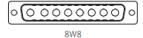
17W2

21W1

000000::: 13W6



17W5



000000 5W5

> 000000000 25W3



00\*\*\*\*\*\*00

21W4






24W7

36W4





47W1

**COMBINATION D-SUB** 

YOUR CONNECTION TO QUALITY & SERVICE

**EDAC INC** TORONTO, ONTARIO CANADA

THESE DRAWINGS AND SPECIFICATIONS ARE THE PROPERTY OF EDAC INC..AND SHALL NOT BE REPRODUCED,OR COPIED OR USED AS THE BASIS FOR THE MANUFACTURE OR SALE OF APPARATUS WITHOUT WRITTEN PERMISSION.

|   | SW REFERENCE NO.: 628 0 | ENCE NO.: 628 COMBO ASSEMBLY |  |  |
|---|-------------------------|------------------------------|--|--|
|   | DRAWN: C.B              | DATE: JAN. 01/2019           |  |  |
|   | CHECKED:                | DATE:                        |  |  |
|   | SCALE: N.T.S            | SHEET 2 OF 6                 |  |  |
| ) | DRAWING NUMBER: 628W7W  | 2-124-1ND ISSUE              |  |  |

628W7W2-124-1ND DRAWING NUMBER: PART NUMBER: 628W7W2-124-1ND TOLERANCE
UNLESS OTHERWISE
SPECIFIED

.X ±0.25
.XX ±0.13

.XXX ±0.05

THIS IS A C.A.D. GENERATED DRAWING DO NOT MAKE MANUAL REVISIONS TO MASTER.



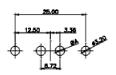
ISSUE NUMBER
ORIGINAL

2W2 / 2WK2

3W3 / 3WK3

5W1 Male/Female

24W7 Male/Female





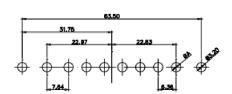




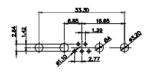
5W5 Male

23.63 14.49 14.49 14.49

8W8 Male



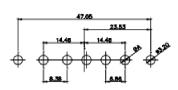
7W2 Male/Female



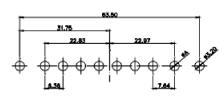
21W4 Male/Female



5W5 Female



8W8 Female



11W1 Male/Female

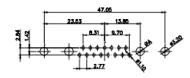


27W2 Male/Female



17W2 Male/Female





21W1 Male/Female



COMBINATION D-SUB



|                                      |                | EDAC INC         |  |  |
|--------------------------------------|----------------|------------------|--|--|
|                                      | <b> HI</b>   = | TORONTO, ONTARIO |  |  |
|                                      |                | CANADA           |  |  |
| YOUR CONNECTION TO QUALITY & SERVICE |                |                  |  |  |

THESE DRAWINGS AND SPECIFICATIONS
ARE THE PROPERTY OF EDAC INC.,AND
SHALL NOT BE REPRODUCED, OR COPIED
OR USED AS THE BASIS FOR THE
MANUFACTURE OR SALE OF APPARATUS
WITHOUT WRITTEN PERMISSION.

| SW REFERENCE NO.: 628 COMBO ASSEMBLY |                    |
|--------------------------------------|--------------------|
| DRAWN: C.B                           | DATE: JAN. 01/2019 |
| CHECKED:                             | DATE:              |
| SCALE: N.T.S                         | SHEET 3 OF 4       |
| DDAWING NUMBER: 629W7W2 124 1ND      |                    |

 DRAWING NUMBER:
 628W7W2-124-1ND
 ISSUE

 PART NUMBER:
 628W7W2-124-1ND
 1

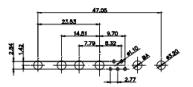


THIS IS A C.A.D. GENERATED DRAWING DO NOT MAKE MANUAL REVISIONS TO MASTER.



ISSUE NUMBER ORIGINAL

9W4 Male



25W3 Male



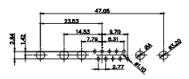
9W4 Female



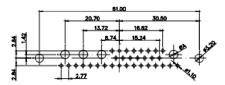
25W3 Female



13W3 Male



36W4 Male



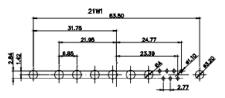
13W3 Female



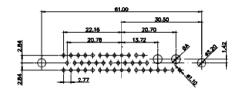
36W4 Female



13W6 Male



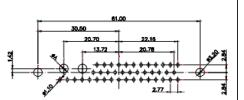
43W2 Male



13W6 Female



43W2 Female



17W5 Male



47W1 Male



17W5 Female



47W1 Female



## **COMBINATION D-SUB**



EDAC INC TORONTO, ONTARIO CANADA

THESE DRAWINGS AND SPECIFICATIONS ARE THE PROPERTY OF EDAC INC.,AND SHALL NOT BE REPRODUCED,OR COPIED OR USED AS THE BASIS FOR THE MANUFACTURE OR SALE OF APPARATUS WITHOUT WRITTEN PERMISSION.

| SW REFERENCE NO.: | SW REFERENCE NO.: 628 COMBO ASSEMBLY |       |        |       |    |
|-------------------|--------------------------------------|-------|--------|-------|----|
| DRAWN: C.B        |                                      | DATE: | JAN.   | 01/20 | 19 |
| CHECKED:          |                                      | DATE: |        |       |    |
| SCALE: N.T.S      |                                      | SHEET | 4      | OF    | 4  |
| DRAWING NUMBER:   | 628W7W2-124-1ND                      |       | ISSLIE |       |    |

DRAWING NUMBER: PART NUMBER: 628W7W2-124-1ND