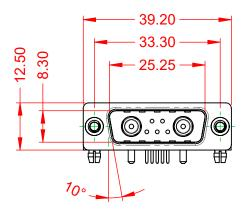
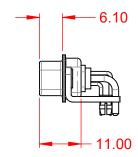
| UNLESS O | TOLERANCE UNLESS OTHERWISE SPECIFIED | | | |
|----------|--|--|--|--|
| .X | ±0.25 | | | |
| .XX | ±0.13 | | | |
| XXX | +0.05 | | | |

THIS IS A C.A.D. GENERATED DRAWING DO NOT MAKE MANUAL REVISIONS TO MASTER.



ISSUE NUMBER ORIGINAL





NOTES:

MATERIAL:

HOUSING: THERMOPLASTIC POLYESTER, UL94V-0

SHELL: STEEL, NICKEL PLATED

CONTACT: COPPER ALLOY, 30µ" GOLD PLATED

OPERATING TEMPERATURE: -55°C ~ 125°C

10A (CURRENT) POWER/CO-AX CONTACT RATING:

(IF PRESENT)

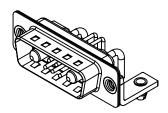
SIGNAL CONTACT CURRENT RATING: 5A PER CONTACT

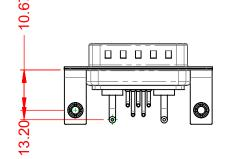
SIGNAL CONTACT RESISTANCE: $10m\Omega$ MAX.

INSULATOR RESISTANCE: 5000MΩ min.

DIELECTRIC

WITHSTANDING VOLTAGE: 1000V AC rms





COMBINATION D-SUB



EDAC INC TORONTO, ONTARIO CANADA

THESE DRAWINGS AND SPECIFICATIONS ARE THE PROPERTY OF EDAC INC..AND SHALL NOT BE REPRODUCED, OR COPIED OR USED AS THE BASIS FOR THE MANUFACTURE OR SALE OF APPARATUS WITHOUT WRITTEN PERMISSION.

| W REFERENCE NO.: 629 COMBO ASSEMBLY | | | | |
|-------------------------------------|--------------------|---|--|--|
| DRAWN: C.B | DATE: JAN. 01/2019 |) | | |
| CHECKED: | DATE: | | | |
| SCALE: (IN C.A.D. 1:1) | SHEET 1 OF | 2 | | |
| DDAMING NUMBER: 620 7M2 640 4M2 | | | | |

DRAWING NUMBER: 629-7W2-640-1N3 ISSUE PART NUMBER: 629-7W2-640-1N3



THIS SERIES FULLY CONFORMS TO THE EUROPEAN UNION DIRECTIVES 2011/65/EU FOR RoHS COMPLIANCY.

TOLERANCE UNLESS OTHERWISE SPECIFIED

.X ±0.25 .XX ±0.13 .XXX ±0.05

THIS IS A C.A.D. GENERATED DRAWING DO NOT MAKE MANUAL REVISIONS TO MASTER.



ISSUE NUMBER (1) **ORIGINAL**

00 2W2

o€: 5W1

2WK2

00000 3W3

0000) 3WK3

0...0 7W2

...0... 11W1

00000 5W5

9W4

000::::0

13W3

0:::::::0 17W2

..... 21W1

000000::: 13W6

(00:::::000

17W5

00000000 8W8

000::::::0 25W3

O :::::::::::: O 27W2

0000000

21W4

00000000 24W7







43W2

47W1

COMBINATION D-SUB

YOUR CONNECTION TO QUALITY & SERVICE

EDAC INC TORONTO, ONTARIO CANADA

THESE DRAWINGS AND SPECIFICATIONS ARE THE PROPERTY OF EDAC INC..AND SHALL NOT BE REPRODUCED,OR COPIED OR USED AS THE BASIS FOR THE MANUFACTURE OR SALE OF APPARATUS WITHOUT WRITTEN PERMISSION.

| | SW REFERENCE NO.: 629 COMBO ASSEMBLY | | | | | | |
|---|--------------------------------------|--|-------|------|-------|----|--|
| | DRAWN: C.B | | DATE: | JAN. | 01/20 | 19 | |
| | CHECKED: | | DATE: | | | | |
| | SCALE: N.T.S | | SHEET | 2 | OF | 2 | |
| 1 | DRAWING NUMBER: 629-7W2-640-1N3 | | | ISSU | E | | |

629-7W2-640-1N3

PART NUMBER:

COMPLIANT

THIS SERIES FULLY CONFORMS TO THE EUROPEAN UNION DIRECTIVES 2011/65/EU FOR RoHS COMPLIANCY.