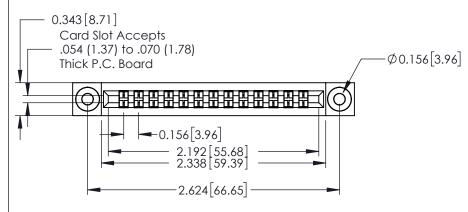
Mounting Option

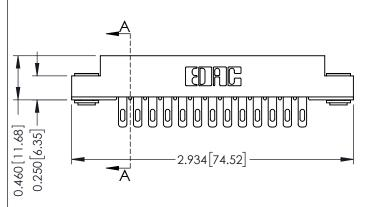
103-.116 (2.95) I.D. Floating Eyelets

Contact Detail

500-Wire Hole .087x.015(2.21x0.38) - Tail LG.=.282(7.16) .156 [3.96] Contact Spacing with Single Centreline Row

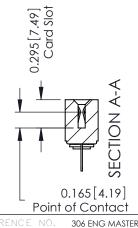






See Accompanying Pages for:

- **Mounting Options**
- **Features and Specifications**



J.LEE

306 Assembly

NTS

DATE: SEPT. 14/09

SHEET 1 OF 2

306 / 316 / 356 Card Edge Connector Part Number: 306-013-500-103			AC AD
			DRAWN
			CHECK
	EDAC INC	THESE DRAWINGS AND SPECIFICATIONS ARE THE PROPERTY OF EDAC INC.,AND SHALL NOT BE REPRODUCED,OR COPIED OR USED AS THE BASIS FOR THE	SCALE:
	TORONTO, ONTARIO CANADA		DRAWIN

YOUR CONNECTION TO QUALITY & SERVICE WITHOUT WRITTEN PERMISSION.

