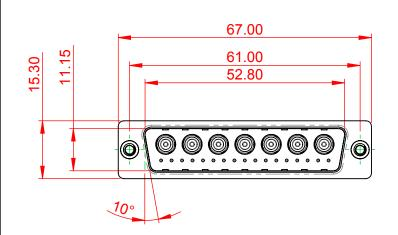
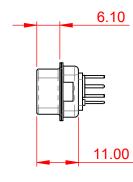


THIS IS A C.A.D. GENERATED DRAWING DO NOT MAKE MANUAL REVISIONS TO MASTER.

ISSUE NUMBER	
ORIGINAL	

(1)



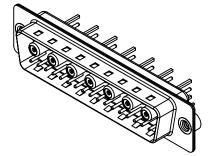


NOTES:

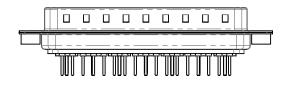
MATERIAL: HOUSING: THERMOPLASTIC POLYESTER, UL94V-0 SHELL: STEEL, Sn or Ni PLATED CONTACT: COPPER ALLOY SEE ORDERING GUIDE FOR PLATING



 $\label{eq:signal_contact_current rating: 5A per contact} $$ Signal contact resistance: 10m Ω Max. $$ INSULATOR RESISTANCE: 5000 Ω min. $$ DIELECTRIC $$ WITHSTANDING VOLTAGE: 1000V AC rms $$ $ Contact rms $$ $ Contact rms $$ Contact rms $$$

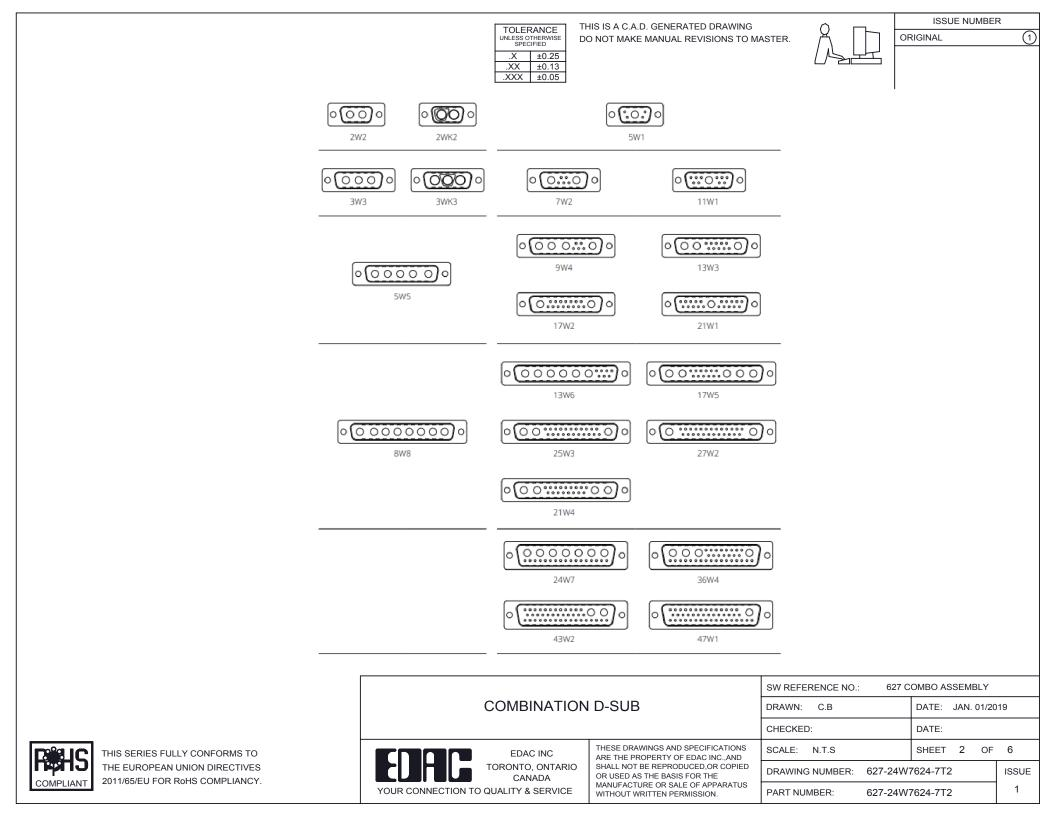


COMBINATION	COMBINATION D-SUB		DATE: JAN. 01/20	19
			DATE:	
EDAC INC	THESE DRAWINGS AND SPECIFICATIONS ARE THE PROPERTY OF EDAC INC.,AND	SCALE: (IN C.A.D. 1:1)	SHEET 1 OF	4
YOUR CONNECTION TO QUALITY & SERVICE	MANUFACTURE OR SALE OF APPARATUS	DRAWING NUMBER: 627-24W7624-712		ISSUE
		PART NUMBER: 627-24W	7624-7T2	1





THIS SERIES FULLY CONFORMS TO THE EUROPEAN UNION DIRECTIVES 2011/65/EU FOR RoHS COMPLIANCY.



THIS IS A C.A.D. GENERATED DRAWING TOLERANCE UNLESS OTHERWISE SPECIFIED DO NOT MAKE MANUAL REVISIONS TO MASTER. .X ±0.25 .XX ±0.13 .XXX ±0.05





3W3 / 3WK3

5W1 Male/Female

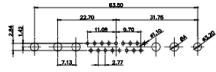
7W2 Male/Female





(1)

21W4 Male/Female

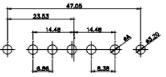


627-24W7624-7T2

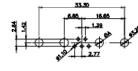
47.05 - 14.49 - 14.		33.30 16.65 15.25 15			ere
	11	W1 Male/Female	27W2 Male/Femal	e	
47.06 47.06 14.48 14.48 90 872 8.38 8.38 8.38	V8 Female 53.50 51.75 72.87	33.30 16.65 9.70		e3.50 31.75 +++++++ ++++++++++++++++++++++++++++	and the second sec
	17	W2 Male/Female	21W1 Male/Femal	e	
CURRENT RATING / Ø 10A / 2.2 20A / 3.3 30A / 3.7 40A / 4.2	ðA 	47.05 23.63 3.31 9.70 0.31 9.70 0.51 9.70 0.51 0.50			B
			SW REFERENCE NO.: 627 C	COMBO ASSEMBLY	
	COMBINATIO	N D-SUB	DRAWN: C.B	DATE: JAN. 01/2	019
			CHECKED:	DATE:	
THIS SERIES FULLY CONFORMS TO		THESE DRAWINGS AND SPECIFICATIONS ARE THE PROPERTY OF EDAC INC.,AND	SCALE: N.T.S	SHEET 3 OF	4
THE EUROPEAN UNION DIRECTIVES TORONTO, ONTARIO SHALL NOT BE RE		OR USED AS THE BASIS FOR THE	DRAWING NUMBER: 627-24W	7624-7T2	ISSUE
2011/03/E01 OK KONS COMPLIANCE.	YOUR CONNECTION TO QUALITY & SERVICE	MANUFACTURE OR SALE OF APPARATUS WITHOUT WRITTEN PERMISSION	PART NUMBER: 627-24W	7624-7T2	1

5W5 Male

5W5 Female



8W8 Male



WITHOUT WRITTEN PERMISSION.

2011/65/EU FOR RoHS COMPLIANCY. COMPLIANT

 TOLERANCE
 THIS IS A C.A.D. GENERATED DRAWING

 UNLESS OTHERWISE
 DO NOT MAKE MANUAL REVISIONS TO MASTER.

 .X
 ±0.25

23.53

14.51

7.79

9.70

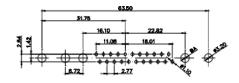




9W4 Male



25W3 Male



47.05

9W4 Female

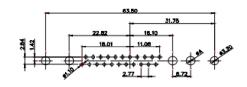
김 영

13W3 Female

.XX ±0.13 .XXX ±0.05



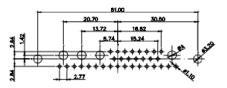
36W4 Female

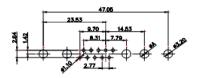


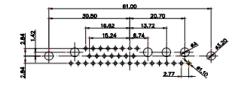
13W3 Male



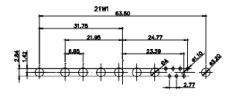
36W4 Male







13W6 Male

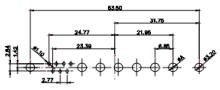


43W2 Male



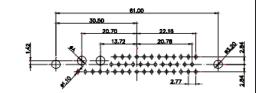
13W6 Female

17W5 Female



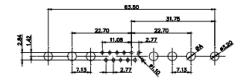
43W2 Female

47W1 Female

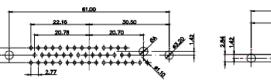


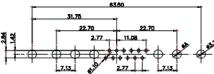
17W5 Male

COMPLIANT



47W1 Male





2.77

			SW REFERENCE NO.: 627 COMBO ASSEMBLY		
	COMBINATION	DRAWN: C.B	DATE: JAN. 01/20	19	
				DATE:	
THIS SERIES FULLY CONFORMS TO THE EUROPEAN UNION DIRECTIVES 2011/65/EU FOR RoHS COMPLIANCY.	EDAC INC TORONTO, ONTARIO CANADA	THESE DRAWINGS AND SPECIFICATIONS ARE THE PROPERTY OF EDAC INC., AND SHALL NOT BE REPRODUCED, OR COPIED OR USED AS THE BASIS FOR THE MANUFACTURE OR SALE OF APPARATUS WITHOUT WRITTEN PERMISSION.	SCALE: N.T.S	SHEET 4 OF	4
			DRAWING NUMBER: 627-24W7624-712		ISSUE
	YOUR CONNECTION TO QUALITY & SERVICE		PART NUMBER: 627-24W	7624-7T2	1