Mounting Option
.156 (3.96) Dia. Mounting Holes

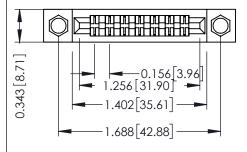
Contact Detail

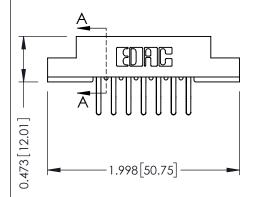
Extender Board Bend (Code 422 Contacts)
.156 [3.96] Contact Spacing x .200 [5.08] Row Spacing

THIS IS A C.A.D. GENERATED DRAWING DO NOT MAKE MANUAL REVISIONS TO MAS

155

ORIGINAL

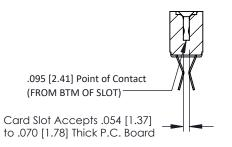




See Accompanying Pages for:

- Contact Bend Details
- Mounting Options

SECTION A-A



307 / 357 Card Edge Connector
Part Number: 307-014-460-204

EDAC INC
TORONTO, ONTARIO
SHALL MAT BE PERFORM.

TORONTO, ONTARIO SHALL NOT BE REPRO OR USED AS THE BAS YOUR CONNECTION TO QUALITY & SERVICE WITHOUT WRITTEN PER

ACAD REFERENCE NO. 307 ENG MASTER

DRAWN: J.LEE DATE: AUG. 11/09

C HECKED: DATE:

SE DRAWINGS AND SPECIFICATIONS
THE PROPERTY OF EDAC INC., AND
LL NOT BE REPRODUCED, OR COPIED
JSED AS THE BASIS FOR THE
UFACTURE OR SALE OF APPARATUS

ACAD REFERENCE NO. 307 ENG MASTER

DRAWN: J.LEE DATE: AUG. 11/09

C HECKED: DATE:

SCALE: NTS SHEET 1 OF 3

DRAWING NUMBER

ISSUE

307 Assembly 1



