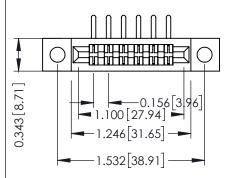
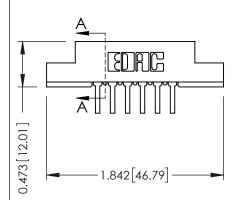
Mounting Option .128 (3.25) Dia. Mounting Holes **Contact Detail**

90 Degree Bend (Code 422 and 440 Contacts) .156 [3.96] Contact Spacing x .200 [5.08] Row Spacing THIS IS A C.A.D. GENERATED DRAWING DO NOT MAKE MANUAL REVISIONS TO MASTER.

ISSUE NUMBER 1

ORIGINAL



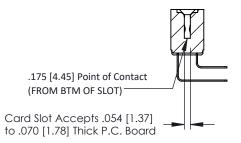


See Accompanying Pages for:

- **Contact Bend Details**
- **Mounting Options**

SECTION A-A

307 ENG MASTER



ACAD REFERENCE NO.

307 / 357 Card Edge Connector Part Number: 357-006-458-102				
	EDAC INC TORONTO, ONTARIO CANADA	THESE DRAWINGS AND SPECIFICATIONS ARE THE PROPERTY OF EDAC INC.,AND SHALL NOT BE REPRODUCED, OR COPIED OR USED AS THE BASIS FOR THE		

YOUR CONNECTION TO QUALITY & SERVICE

OR USED AS THE BASIS FOR THE MANUFACTURE OR SALE OF APPARATUS WITHOUT WRITTEN PERMISSION.

DRAWN: J.LEE	DATE: AUG. 11/09	
CHECKED:	DATE:	
SCALE: NTS	SHEET	1 OF 3
DRAWING NUMBER		ISSUE
307 Assembly	1	



