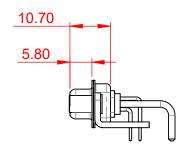


| TOLERANCE UNLESS OTHERWISE SPECIFIED | | | | | |
|--|-------|--|--|--|--|
| .X | ±0.25 | | | | |
| .XX | ±0.13 | | | | |
| XXX | +0.05 | | | | |

THIS IS A C.A.D. GENERATED DRAWING DO NOT MAKE MANUAL REVISIONS TO MASTER.



ISSUE NUMBER ORIGINAL



NOTES:

MATERIAL:

HOUSING: THERMOPLASTIC POLYESTER, UL94V-0

SHELL: STEEL, NICKEL PLATED

CONTACT: COPPER ALLOY, 30µ GOLD PLATED

OPERATING TEMPERATURE: -55°C ~ 125°C

POWER/CO-AX CONTACT RATING: 10A (CURRENT)

(IF PRESENT)

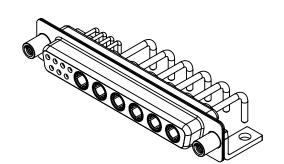
SIGNAL CONTACT CURRENT RATING: 5A PER CONTACT

SIGNAL CONTACT RESISTANCE: $10m\Omega$ MAX.

INSULATOR RESISTANCE: 5000MΩ min.

DIELECTRIC

WITHSTANDING VOLTAGE: 1000V AC rms



| 20.3 | 10.6 | | | | | | |
|------|------|--|---|------|------|---|---|
| 1 | | | • | | | 0 | 0 |

8 2

COMBINATION D-SUB



EDAC INC TORONTO, ONTARIO CANADA

THESE DRAWINGS AND SPECIFICATIONS ARE THE PROPERTY OF EDAC INC..AND SHALL NOT BE REPRODUCED, OR COPIED OR USED AS THE BASIS FOR THE MANUFACTURE OR SALE OF APPARATUS WITHOUT WRITTEN PERMISSION.

| SW REFERENCE NO.: 630 C | 630 COMBO ASSEMBLY | | | | |
|---------------------------------|--------------------|--|--|--|--|
| DRAWN: C.B | DATE: JAN. 01/2019 | | | | |
| CHECKED: | DATE: | | | | |
| SCALE: (IN C.A.D. 1:1) | SHEET 1 OF 2 | | | | |
| DRAWING NUMBER: 620 12W6650 1N6 | | | | | |

DRAWING NUMBER: 630-13W6650-1N6 ISSUE PART NUMBER: 630-13W6650-1N6

THIS SERIES FULLY CONFORMS TO THE EUROPEAN UNION DIRECTIVES 2011/65/EU FOR RoHS COMPLIANCY.

TOLERANCE UNLESS OTHERWISE SPECIFIED

.X ±0.25 .XX ±0.13 .XXX ±0.05

THIS IS A C.A.D. GENERATED DRAWING DO NOT MAKE MANUAL REVISIONS TO MASTER.



ISSUE NUMBER (1) **ORIGINAL**

00 2W2





2WK2

5W1

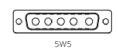








11W1



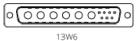




13W3







17W2



17W5








00*******00

21W4











47W1

COMBINATION D-SUB



EDAC INC TORONTO, ONTARIO CANADA

THESE DRAWINGS AND SPECIFICATIONS ARE THE PROPERTY OF EDAC INC..AND SHALL NOT BE REPRODUCED,OR COPIED OR USED AS THE BASIS FOR THE MANUFACTURE OR SALE OF APPARATUS WITHOUT WRITTEN PERMISSION.

| SW REFERENCE NO.: 630 COMBO ASSEMBLY | | | | | | |
|--------------------------------------|--------|-------|------|-------|----|--|
| DRAWN: C.B | | DATE: | JAN. | 01/20 | 19 | |
| CHECKED: | | DATE: | | | | |
| SCALE: N.T.S | | SHEET | 2 | OF | 2 | |
| DRAWING NUMBER: | 650-1N | 3 | | ISSUE | | |

630-13W6650-1N6

PART NUMBER:

COMPLIANT