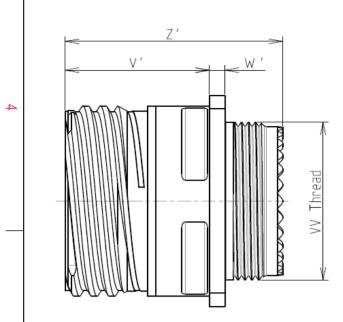
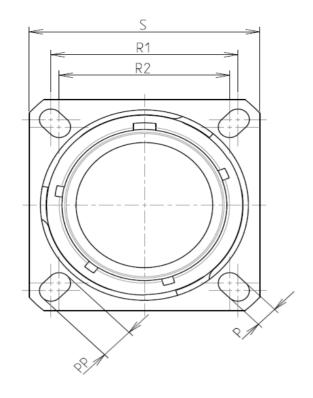

| Ŧ | D G | П | m | 0 |
|---|-----|---|---|---|
| | | | | |







LAYOUT SHOWN AS

Keying Shown as example

Connector dimension

Е

Nominal

Dim

CHARACTERISTICS

Н

ω


-Standard : Based on MIL-DTL-38999 Series III

| _ | Standard : Based on h | | | | | | | | | |
|---|-----------------------|-------------------------------------|---|----|---|-----------------------|---------------|-------------------------------|---------|--|
| | | : Composite | | | | | Р | 3.25±0.2 | | |
| ſ | | | | | | | РР | 4.93±0.2 | | |
| | -Shell Plating | : Nickel | | | | | R1 | 26.97 | | |
| | -Insulator | : Thermoplastic | | | | | R2 | 24.61 | | |
| | -Contacts | : Copper Alloy | | | | | S | 33.3±0.3 | | |
| | -Seals & Grommet | : Silicon Elastomer | | | | | V' W' | 19.5+1.4/-0 2.1/3.65 | | |
| N | -Contact Plating | | | | | | Z' | 32 Max | | |
| | - | | | | | VV THREAD | M25x1-6g | | | |
| | -Durability | : 500 Mating cycles | | | | | | 0 | | |
| | -Delivered without So | uriau contacts | | | | | | | | |
| | -Temperature Range | -65°C to +200°C | | | | | | | | |
| | | • | | | | | | | | |
| | -Salt Spray | : 2000 hours | | | | | | | | |
| - | -Mass | : 19.2 g ± 10% | | | | | | | | |
| | | | | | | | | | | |
| | | | | | | | | | | |
| | | | | | | | | | | |
| | | | - | | | _ | | | | |
| | BASIC SERIES: | 8D 0 - 17 | М | 26 | Р | С | L | | | |
| _ | SHELL TYPE : Square | Elange Recentacle | | | | | | Delivered W/O Contac | | |
| | | | | | | Delivered w/O contact | | | | |
| | CONTACT TYPE : Sta | ndard Crimp Contact | | | | | ORIENTATION : | | | |
| | SHELL SIZE : 17 | | | | | | COM | CONTACT TYPE : PIN(500 Mating | | |
| | PLATING : M = | Nickel | 1 | | | CONTACT LAYOUT : 17-2 | | | T:17-26 | |
| | PLATING : M = | Nickel | | | | | | CONTACT LAYOU | Г:1 | |

F

G

SOURIAU shall not be liable for due to a use of the Products the Specifications issued by either (professional recomment



С

В

D

| σ | | A | | | | | |
|---|-------------------------------|---|--------------|---|--|--|--|
| R | | | | 4 | | | |
| S EXAMPLE | | | | 3 | | | |
| any non-conformity or damage swhich does not comply with er of the Parties or by a third party adation, technical notice.) | | | | | | | |
| | | | MOD N° | | | | |
| | CUSTOMER DRAWING | | | | | | |
| site Receptacle 8D series | | | | | | | |
| ar | NPRDS / PROJECT 859 | | | | | | |
| J.COM This document is the property of SOURIAU it must not be reproduced or communicated without permission | | | | | | | |
| U DRG N° M26PCL-C | | | SHEET 1/2 | | | | |
| B | | A | - | J | | | |
| | | | | | | | |

