Customer Information Sheet

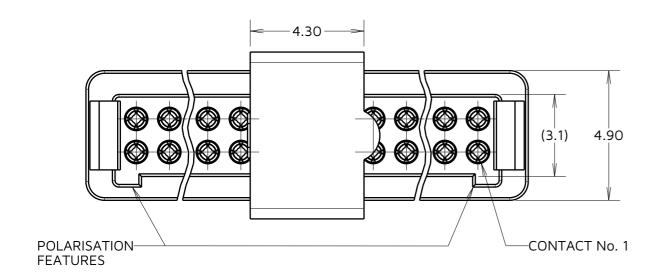
IF IN DOUBT - ASK

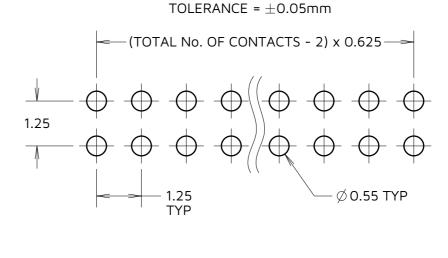
c)

NOT TO SCALE

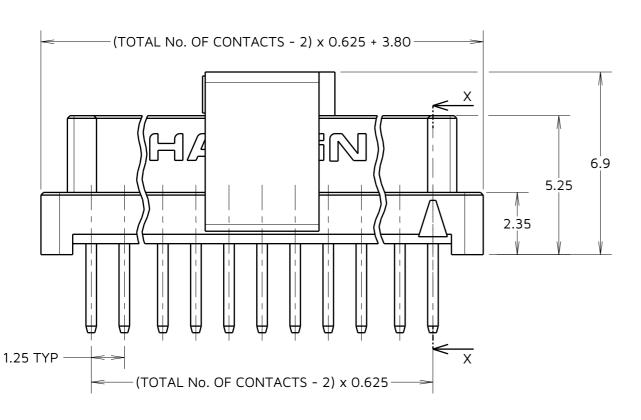
THIRD ANGLE PROJECTION

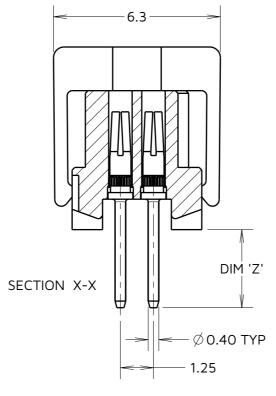
ALL DIMENSIONS IN mm





RECOMMENDED PCB LAYOUT





ORDER CODE:

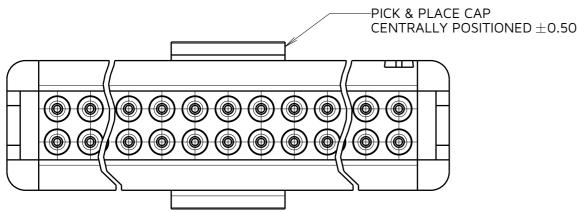
G125-FVXXXO5LOP

CONTACT STYLE:

3.00mm PC-TAIL = V1
4.50mm PC-TAIL = V2

TOTAL No. OF CONTACTS:
06, 10, 12, 16, 20, 26, 34, 50

CONTACT STYLE	DIM 'Z'	
V1	3.00	
V2	4.50	



CONNECTOR DETAILS AND PCB LAYOUT ONLY. SEE SHEET 5 FOR TAPE AND STRIP DETAILS.

NOTES:
1. FOR COMPLETE SPECIFICATION, SEE COMPONENT SPECIFICATION C125XX (LATEST ISSUE).

MGP	5	26.04.23	32485		
NAME	ISS.	DATE	CN/CO		
APPROVED: MGP					
CHECKED: RTP					
DRAWN: S.FLOWER					
ASSEMBLY DRG:					

HARWIN

www.harwin.com

TOLERANCES

 $\begin{array}{c} \text{X. = } \pm 1\text{mm} \\ \text{X.X = } \pm 0.50\text{mm} \\ \text{X.XX = } \pm 0.20\text{mm} \\ \text{X.XXX = } \pm 0.01\text{mm} \end{array}$

 $ANGLES = \pm 5^{\circ}$ UNLESS STATED

THIS DRAWING AND ANY
INFORMATION OR DESCRIPTIVE
MATTER SET OUT HEREON ARE
CONFIDENTIAL AND COPYRIGHT
PROPERTY OF THE HARWIN GROUP
AND MUST NOT BE DISCLOSED,
LOANED, COPIED OR USED FOR
MANUFACTURING, TENDERING OR FOR
ANY OTHER PURPOSE WITHOUT THEIR

WRITTEN PERMISSION.

MATERIAL:

SEE ABOVE

TITLE: 1.25mm GECKO FEMALE
VERTICAL THROUGH BOARD
CONNECTORS IN TAPE AND REEL

DRAWING NUMBER:

G125-FVXXXO5LOP

5 OF

Customer Information Sheet

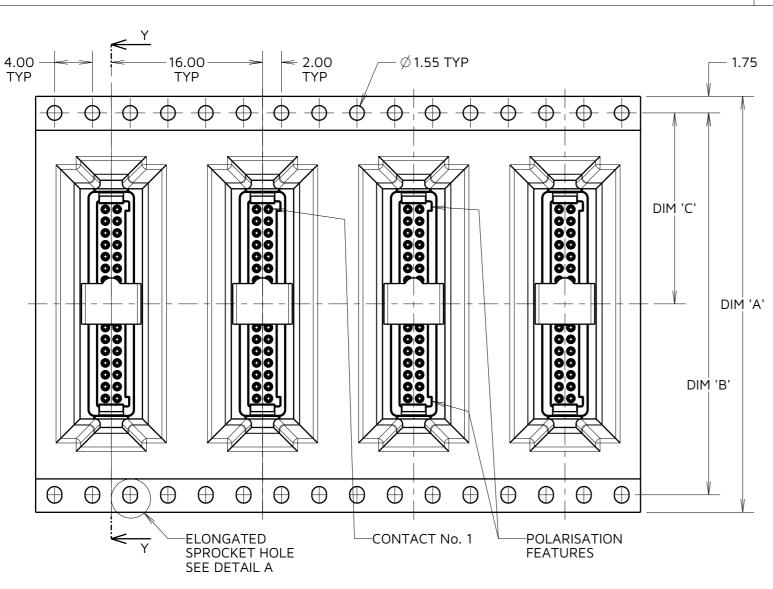
IF IN DOUBT - ASK

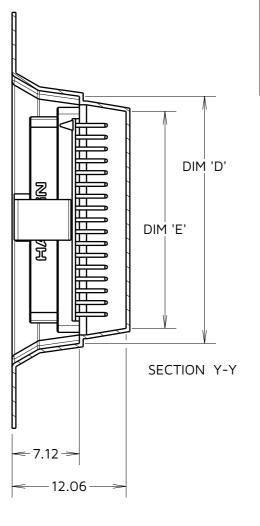
c)

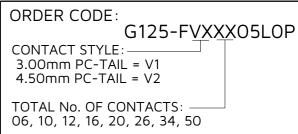
NOT TO SCALE

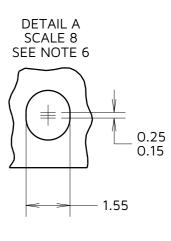
THIRD ANGLE PROJECTION

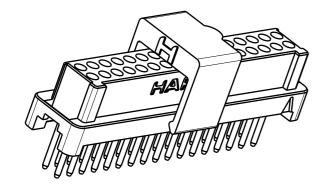
ALL DIMENSIONS IN mm











Ν	IO.	т	ロロ	
1 \	U	1	ட்	٠

- 1. COMPONENTS ARE ORIENTATED IN TAPE POCKETS AS SHOWN.
- 2. COMPONENTS ARE SUPPLIED IN STRIPS OF TAPE. SUPPLIED QUANTITY MAY CONSIST OF MORE THAN ONE STRIP. STRIP LENGTH MAY VARY.
- 3. LARGE QTY'S MAY BE SHIPPED ON A REEL AND MAY NOT HAVE A LEADER.
- 4. FOR PARTS ON REEL SUITABLE FOR AUTOMATIC MACHINE PLACEMENT PLEASE ORDER: G125-FVXXX05L0R.

PART No.	DIM 'A'	DIM 'B'	DIM 'C'	DIM 'D'	DIM 'E'
G125-FVX0605L0P	24.0+0.3	NO ELONGATED	11.50	(8.7)	(5.5)
G125-FVX1005L0P	24.0±0.5	HOLE	11.50	(11.2)	(8.0)
G125-FVX1205L0P	32.01.0.3	20.40 14.20	14.20	(12.4)	(9.2)
G125-FVX1605L0P	32.0±0.3	20.40	28.40 14.20	(14.9)	(11.7)
G125-FVX2005L0P				(17.4)	(14.2)
G125-FVX2605L0P	44.0±0.3	44.0±0.3 40.40		(21.2)	(18.0)
G125-FVX3405L0P				(26.2)	(23.0)
G125-FVX5005L0P	56.0±0.3	52.40	26.2±0.15	(36.2)	(33.0)

ı		I	I		
MGP 5		26.04.23	32485		
NAME	ISS.	DATE	CN/CO		
APPROVED: MGP					
CHECKED: RTP					
DRAWN: S.FLOWER					
ASSEMBLY DRG:					

HARWIN

www.harwin.com

TOLERANCES

X. = ±1mm X.X = ±0.50mm X.XX = ±0.20mm X.XXX = ±0.01mm

> ANGLES = $\pm 5^{\circ}$ UNLESS STATED

THIS DRAWING AND ANY INFORMATION OR DESCRIPTIVE MATTER SET OUT HEREON ARE CONFIDENTIAL AND COPYRIGHT

CONFIDENTIAL AND COPYRIGHT PROPERTY OF THE HARWIN GROUP AND MUST NOT BE DISCLOSED, LOANED, COPIED OR USED FOR MANUFACTURING, TENDERING OR FOR ANY OTHER PURPOSE WITHOUT THEIR

WRITTEN PERMISSION.

MATERIAL:

SEE ABOVE

TITLE: 1.25mm GECKO FEMALE VERTICAL THROUGH BOARD CONNECTORS IN TAPE AND REEL

DRAWING NUMBER:

G125-FVXXXO5LOP

