#### **Mounting Option**

03-.116 (2.95) I.D. Floating Eyelets

#### **Contact Detail**

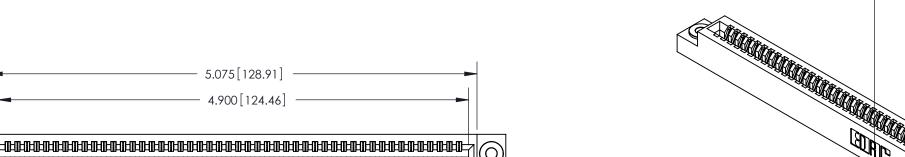
520-P.C. Tail .025x.013(0.64x0.33) - Tail LG.=.125(3.18) .100 [2.54] Contact Spacing x .140 [3.56] Row Spacing

THIS IS A C.A.D. GENERATED DRAWING DO NOT MAKE MANUAL REVISIONS TO MAS



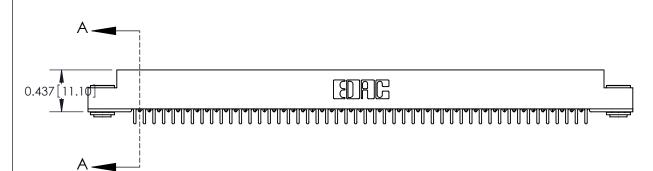
ISSUE NUMBER

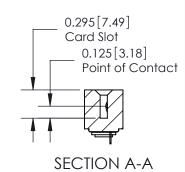
ORIGINAL



Card Slot Accpets .054 (1.37) To .070 (1.78) Thick P.C. Board

0.400[10.16]





## **See Accompanying Pages for:**

- Contact Bend Details
- Mounting Options
- Features and Specifications

| 341/391 Series Card Edge Connector |
|------------------------------------|
| Part Number: 341-048-520-103       |

EDNG

EDAC INC TORONTO, ONTARIO CANADA

YOUR CONNECTION TO QUALITY & SERVICE

THESE DRAWINGS AND SPECIFICATIONS
ARE THE PROPERTY OF EDAC INC., AND
SHALL NOT BE REPRODUCED, OR COPIE!
OR USED AS THE BASIS FOR THE
MANUFACTURE OR SALE OF APPARATUS
WITHOUT WRITTEN PERMISSION.

| ACAD REFERENCE NO | . 341 ENG MASTER  |
|-------------------|-------------------|
| DRAWN: J.LEE      | DATE: SEPT. 03/09 |
| CHECKED:          | DATE:             |
| SCALE: NTS        | SHEET 1 OF 3      |
| DRAWING NUMBER    | ISSUE             |

NG NUMBER ISSUE 341 Assembly 1

DRIGINAL

1

## **Bend Detail**







# **Mounting Options**



| 341/391 Series Card Edge Connector<br>Bend Detail and Mounting Options |   | ACAD REFERENCE NO. 341 ENG MASTER |          |           |  |
|--|---|-----------------------------------|----------|-----------|--|
|  |   | DRAWN: J.LEE                      | DATE: SE | PT. 03/09 |  |
|  |   | CHECKED:                          | DATE:    |           |  |
| EDAC INC   | ARE THE PROPERTY OF EDAC INC., AND SHALL NOT BE REPRODUCED, OR COPIED OR USED AS THE BASIS FOR THE MANUFACTURE OR SALE OF APPARATUS | SCALE: NTS                        | SHEET 2  | 2 OF 3    |  |
| TORONTO, ONTARIO   |   | DRAWING NUMBER                    |          | ISSUE     |  |
| YOUR CONNECTION TO QUALITY & SERVICE                                   |   | 341 Assembly                      |          | 1         |  |

ISSUE NUME

ORIGINA

#### **Features**

- UL Recognized
- .100 (2.54) Contact Spacing x .140 (3.56) Row Spacing
- Accepts .062 (1.57) Nominal Thickness P.C. Board
- Low Profile Insulator Body .437 (12.01)
- Contact Termination Options include P.C. Tail, Wire Hole, and Extender Board Bends
- Single or Dual Row Configurations
- Variety of Mounting Options
- Accepts Between Contact and In-Contact Polarizing Keys

### **Specifications**

- Insulator Material: Thermoplastic Polyester, UL 94V-0
- Contact Material: Copper, Nickel, Tin Alloy CA-725
- Contact Plating: Gold on the Mating Area, Tin on the Contact Tails, Nickel Underplate
- Current Rating: 3 Amperes Continuous
- Contact Resistance: 10 Milliohms Maximum
- Dielectric Withstanding Voltage: 1200 V AC rms at Sea Level Between Adjacent Contacts
- Insulation Resistance: 5000 Megohms Minimum
- Operating Temperature: -65 to +105 Degrees C
- Insertion Force: 16 oz (4.45 N) Maximum per Contact Pair when Tested with a .070 (1.78) Thick Gauge
- Withdrawal Force: 1 oz (0.28 N) Minimum per Contact Pair when Tested with a .054 (1.37) Thick Gauge

| 341/391 Series Card Edge Connector<br>Features and Specifications |  | ACAD REFERENCE NO. 341 ENG MASTER |             |           |           |
|---|--|-----------------------------------|-------------|-----------|-----------|
|   |  | DRAWN:                            | J.LEE       | DATE: SEF | PT. 03/09 |
|   |  | CHECKED:                          |             | DATE:     |           |
| EDAC INC  | THESE DRAWINGS AND SPECIFICATIONS  | SCALE:                            | NTS         | SHEET :   | 3 OF 3    |
| TORONTO, ONTARIO  | ARE THE PROPERTY OF EDAC INC.,AND SHALL NOT BE REPRODUCED,OR COPIED OR USED AS THE BASIS FOR THE | DRAWING                           | NUMBER      |           | ISSUE     |
| YOUR CONNECTION TO QUALITY & SERVICE                              | MANUFACTURE OR SALE OF APPARATUS   | 3                                 | 41 Assembly |           | 1         |