
Mounting Option .128 (3.25) Dia. Mounting Holes

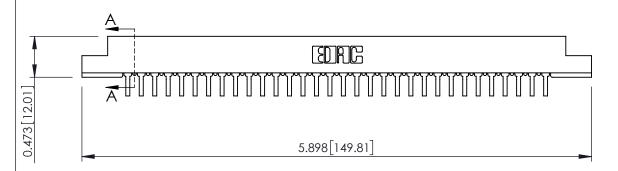
Contact Detail

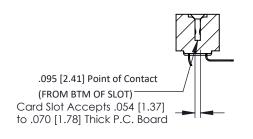
90 Degree Bend (Code 422 and 440 Contacts)

.156 [3.96] Contact Spacing x .200 [5.08] Row Spacing



SECTION A-A





See Accompanying Pages for:

- **Contact Bend Details**
- **Mounting Options**

307 / 357 Card Edge Connector Part Number: 357-064-459-202

YOUR CONNECTION TO QUALITY & SERVICE

307 ENG MASTER DRAWN: DATE: AUG. 11/09 J.LEE NTS SHEET 1 OF 3

307 Assembly



