

#### **HIGHLIGHTS**

- 180 W AC-DC
- High-Efficiency-up to 94%
- Low standby power consumption ≤ 0.15 Watt
- Wide input voltage range 85 to 264 VAC
- Also supports DC-DC (input 120 to 370 VDC)
- Convection cooled full power
- Built-in EMI filter
- Output voltage adjustable (±8%)
- Open frame dimensions 2.00" x 3.00" x 1.24"
- 3000VAC input to output reinforced insulation
- Protection type Class I or Class II
- Leakage current: 300 μA at 264 VAC
- Operating temperature -40° C to +85° C
- Operating altitude 5000 M
- DC Input option
- OVC111 (2000 M) option
- 3-year warranty

#### PACKAGING CHOICES

The XL180 is not only one of the smallest 180 Watt power supplies on the market, it is also available in a choice of three different packages to suit diverse application requirements; XLO Open-Frame models, XLE Enclosed models and XLD DIN Rail models. Despite its small size, the full 180 W output power is delivered with convection cooling only – no need for a fan!

#### **APPLICATIONS**

The excellent operating characteristics of the XL180 Series plus its wide range of international compliance certifications make it the ideal choice for use in diverse applications that include personal computers, wireless networking, measurement equipment, telecom/datacom, industrial control systems and automation.

## A POWER SUPPLY DESIGN LEADER .

N2Power leads the power density race with its high-efficiency XL180 Series AC -DC power supplies, which provide up to 94% efficiency. In fact, comparisons of efficiencies show that our supplies can reduce energy losses by up to 50%. Our advanced technology yields a very small footprint and offers the highest power density in its class. This unique design also generates less wasted heat—reducing the need for forced air cooling, decreasing AC power consumption, increasing reliability, and maximizing its economy of operation. By building our power supplies with a focus on maximizing efficiency, we can provide our valued customers with reduced energy costs, longer product lifespans, and a greater return on their investment.

CAN US CB CE FO ROHS & REACH &

Contact us regarding custom and modified standard supplies for unique applications.



Call 805.583.7744

N2Power.com

Continued on next page...



### **High-Efficiency Power Supplies**

MODEL	PART NUMBER	VOLTAGE	REGULATION	MAXIMUM CURRENT (A) with 10CFM	MAXIMUM CURRENT (A) Convection	Ripple Noise (P-P)
XLO180-12	400610-01-0	12V	±0.5%	15	12.5	120 mV
XLO180-15	400610-02-8	15V	±0.5%	12	10	120 mV
XLO180-18	400610-03-6	18V	±0.5%	10	8.34	120 mV
XLO180-24	400610-04-4	24V	±0.5%	7.5	6.25	120 mV
XLO180-28	400610-05-1	28V	±0.5%	6.43	5.36	120 mV
XLO180-36	400610-06-9	36V	±0.5%	5	4.17	120 mV
XLO180-48	400610-07-7	48V	±0.5%	3.75	3.13	250 mV
XLO180-53	400610-08-5	53V	±0.5%	3.4	2.83	250 mV
XLO180-12B	400610-09-3	12V	±0.5%	15	12.5	120 mV
XLO180-15B	400610-10-1	15V	±0.5%	12	10	120 mV
XLO180-18B	400610-11-9	18V	±0.5%	10	8.34	120 mV
XLO180-24B	400610-12-7	24V	±0.5%	7.5	6.25	120 mV
XLO180-28B	400610-13-5	28V	±0.5%	6.43	5.36	120 mV
XLO180-36B	400610-14-3	36V	±0.5%	5	4.17	120 mV
XLO180-48B	400610-15-0	48V	±0.5%	3.75	3.13	250 mV
XLO180-53B	400610-16-8	53V	±0.5%	3.4	2.83	250 mV
XLE180-12	400611-01-8	12V	±0.5%	15	12.5	120 mV
XLE180-15	400611-02-6	15V	±0.5%	12	10	120 mV
XLE180-18	400611-03-4	18V	±0.5%	10	8.34	120 mV
XLE180-24	400611-04-2	24V	±0.5%	7.5	6.25	120 mV
XLE180-28	400611-05-9	28V	±0.5%	6.43	5.36	120 mV
XLE180-36	400611-06-7	36V	±0.5%	5	4.17	120 mV
XLE180-48	400611-07-5	48V	±0.5%	3.75	3.13	250 mV
XLE180-53	400611-08-3	53V	±0.5%	3.4	2.83	250 mV
XLE180-12B	400611-09-1	12V	±0.5%	15	12.5	120 mV
XLE180-15B	400611-10-9	15V	±0.5%	12	10	120 mV
XLE180-18B	400611-11-7	18V	±0.5%	10	8.34	120 mV
XLE180-24B	400611-12-5	24V	±0.5%	7.5	6.25	120 mV
XLE180-28B	400611-13-3	28V	±0.5%	6.43	5.36	120 mV
XLE180-36B	400611-14-1	36V	±0.5%	5	4.17	120 mV
XLE180-48B	400611-15-8	48V	±0.5%	3.75	3.13	250 mV
XLE180-53B	400611-16-6	53V	±0.5%	3.4	2.83	250 mV
XLD180-12	400612-01-6	12V	±0.5%	15	12.5	120 mV
XLD180-15	400612-02-4	15V	±0.5%	12	10	120 mV
XLD180-18	400612-03-2	18V	±0.5%	10	8.34	120 mV
XLD180-24	400612-04-0	24V	±0.5%	7.5	6.25	120 mV
	400612-05-7	28V	±0.5%	6.43	5.36	120 mV
XLD180-36	400612-06-5	36V	±0.5%	5	4.17	120 mV
XLD180-48	400612-07-3	48V	±0.5%	3.75	3.13	250 mV
XLD180-53	400612-08-1	53V	±0.5%	3.4	2.83	250 mV
XLD180-12B	400612-09-9	12V	±0.5%	15	12.5	120 mV
XLD180-15B	400612-03-3	15V	±0.5%	12	10	120 mV
XLD180-13B	400612-10-7	18V	±0.5%	10	8.34	120 mV
XLD180-16B	400612-11-3	24V	±0.5%	7.5	6.25	120 mV
XLD180-24B XLD180-28B	400612-12-3	28V	±0.5%	6.43	5.36	120 mV
XLD180-26B XLD180-36B	400612-13-1	36V	±0.5%	5	4.17	120 mV
XLD180-30B XLD180-48B	400612-14-9	48V	±0.5%	3.75	3.13	250 mV
XLD180-48B XLD180-53B		53V	±0.5%	3.4	2.83	250 mV
VFD 100-39B	+00012-10-4	υυν	±0.5%	3.4	۷.0۵	250 IIIV

Note: If you can't find your preferred output voltage listed on the table above, please contact a sales representative. We can easily modify standard PSUs to meet client-specific voltage requirements.

Contact us regarding custom and modified standard supplies for unique applications. For complete specifications on all models, please visit our website at N2Power.com

INPUT SPECIFICATIONS			
Nominal Input Voltage:	85 – 264 VAC 120 – 370 VDC		
Input Frequency Range:	47 – 63 Hz		
Input Current:	3 A @ 100 VAC 1.5 A @ 240 VAC		
Input Protection:	4 A / 250 VAC fuse		
Safety Isolation:	3000 VAC input to output 2000 VAC input to ground		
Inrush Current:	100 A @ 230 VAC, 25°C		
Leakage Current:	300 μA @ 264 VAC		
OUTPUT SPECIFICATIONS			
Total Output:	180 W		
Output Voltages:	12 V to 53 V		
Voltage adjustability	±8%		
Voltage Tolerance (2)	±0.7%		
Line Regulation (3)	±0.2% (2)		
Setup / Rise Time (5)	1 sec / 15ms, at full load		
Hold-up Time:	Minimum 10 ms at 115 VAC, 150 W		
Efficiency:	Up to 94%		
Minimum Load:	No load		
Over / Under Shoot:	Max 1% at turn-on		
PROTECTION			
Overvoltage Protection:	Latch mode at 115 - 135% of V <sub>OUT</sub>		
Overload Protection:	Hiccup mode at 150% of louτ rated		
Short Circuit Protection:	Continuous protection, with auto recovery		
Isolation Resistance	500 VDC @ 0.1 GΩ		
ENVIRONMENTAL SPECIFI	CATIONS		
Operating Temperature:	–40 to +85°C		
Storage Temperature:	– 40 to +85°C		
Operating altitude:	5000 m		
Convection Cooling:	180 W		
Relative Humidity:	5% to 95% (non-cond.)		

MTBF (full load at 25°C):

(1) All specifications valid at normal input voltage, full load and +25°C after warm-up time, unless otherwise stated.

1,145,000 hours

- (2) Tolerance includes setup time tolerance, line regulation and load regulation.
- (3) Line regulation is measured from low line to high line at rated load.
- (4) Load regulation is measured from 0% to 100% rated load.
- (5) Length of setup time is measured at first cold start. Turning ON/OFF the power supply continuously may increase the setup time.



Call 805.583.7744



**High-Efficiency Power Supplies** 

Model numbers with suffix 'Blank' comply with Protection Class I. Those with suffix 'B' comply with Protection Class II.

Compliance\* Safety: IEC/EN/UL 62368-1

EMC: Emission: EN 55032 and FCC Part 15: Conducted (Class B); Radiated (Class A).

EN61000-3-2, EN61000-3-3

EN 55024. EN 61000-4-2. EN 61000-4-3. EN 61000-4-4. EMC: Immunity:

EN 61000-4-5, EN 61000-4-6, EN 61000-4-8, EN 61000-4-11

\*The power supply is considered a component of the final product in which it is integrated. The final product itself must be tested separately for compliance with all applicable standards.

Every effort has been made to keep the information contained in this document current and accurate as of the date of publication or revision. However, no guarantee is given or implied that the document is error-free or that it is accurate with regard to any specification. N2Power reserves the right to change specifications without notice. Qualstar and the Qualstar logo are registered trademarks of Qualstar Corporation. N2Power and the N2Power logo are trademarks of Qualstar Corporation. All other trademarks are the property of their respective owners.

Contact us regarding custom and modified standard supplies for unique applications. For complete specifications on all models, please visit our website at N2Power.com

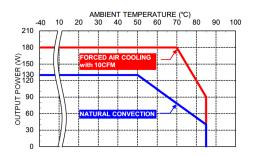


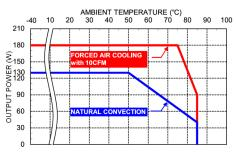
All information and specifications are based on our knowledge of the products at the time of printing.



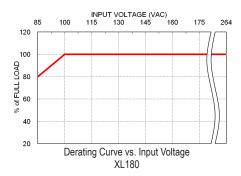
### **High-Efficiency Power Supplies**

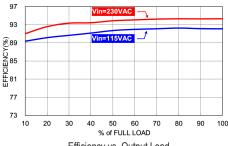
#### CHARACTERISTIC CURVE





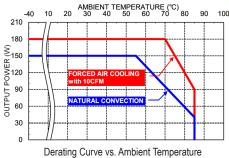
Derating Curve vs. Ambient Temperature Vin=115VAC Enclosed type / Din rail type



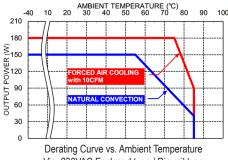


Efficiency vs. Output Load XL180-24 with Forced air cooling

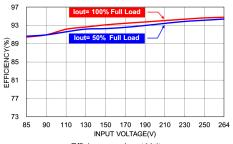
All information and specifications are based on our knowledge of the products at the time of printing.



Vin=230VAC Open type



Vin=230VAC Enclosed type / Din rail type



Efficiency vs. Input Voltage XL180-24 with Forced air cooling

Contact us regarding custom and modified standard supplies for unique applications. For complete specifications on all models, please visit our website at N2Power.com

CHUS CB CE FO ROHS & REACH &

N2Power reserves the right to change specifications without notice.



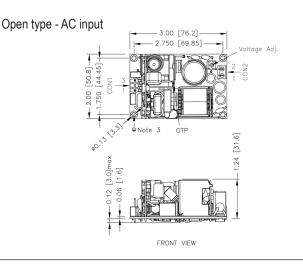
### **High-Efficiency Power Supplies**

#### **Connector Pin Assignments**

CON1 – Inpi	D Input	
Pin 1	Neutral	DC+
Pin 3	Line	DC-

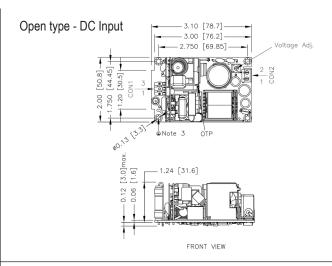
CON2 – Output onnector		
Pin 1, 2	+V <sub>out</sub>	
Pin 3, 4	-Vout	

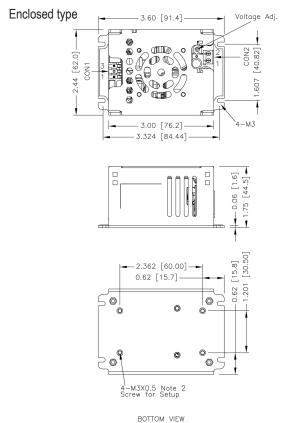
### MECHANICAL DRAWINGS

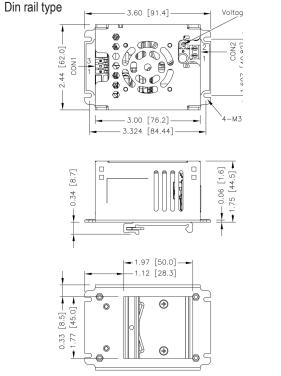


#### Notes

- 1. All dimensions are in inches [mm]
- 2. Tolerance: x.xx±0.02 (x.x±0.5) x.xxx±0.01 (x.xx±0.25)
- 3. M3x0.5 screw locked torque MAX 5Kgf.cm/0.49N.m
- 4. Any one of the four screw holes of the Open Frame chassis can be used as a PG connection point for CLASS I application.
- 5. Wire dimension range 24 14 AWG







N2Power™
Call 805.583.7744

All information and specifications are based on our knowledge of the products at the time of printing. N2Power reserves the right to change specifications without notice.