IEC Appliance Inlet C8, insert Mounting, Solder, PCB or Quick-connect Terminal





70° C

See below:

Approvals and Compliances

Description

Drop-in type

- Appliance Inlet, Pin temperature 70 °C, Protection class II
- Solder, Quick Connect or PCB Terminal

Characteristics

- Contact pins are turned from solid material

References

We recommend for new applications the type 0720-FP

Weblinks

pdf data sheet, html datasheet, General Product Information, Distributor-Stock-Check, Accessories, Detailed request for product

Ratings IEC	2.5 A / 250 VAC; 50 Hz	appliance inlet/-outlet	C8 acc. to IEC 60320-1
Ratings UL/CSA	7 A / 125 VAC; 60 Hz		UL 498, CSA C22.2 no. 42 (for cold
Dielectric Strength	> 4 kVAC between L-N > 2 kVAC between L/N-PE (1 min/50 Hz)		conditions) pin-temperature 70 °C, 2.5 A, Protection Class II
Allowable Operation Temperature	-25°C to 70°C		
IP-Protection	from front side IP20 acc. to IEC 60529		
Insulation cover	Suitable for appliances with protection class II acc. to IEC 61140		
Terminal	Solder, Quick Connect or PCB Terminal straight		
Material: Housing	PA6, black / grey / white, UL 94V-0		

Approvals and Compliances

Detailed information on product approvals, code requirements, usage instructions and detailed test conditions can be looked up in Details about Approvals

SCHURTER products are designed for use in industrial environments. They have approvals from independent testing bodies according to national and international standards. Products with specific characteristics and requirements such as required in the automotive sector according to IATF 16949, medical technology according to ISO 13485 or in the aerospace industry can be offered exclusively with customer-specific, individual agreements by SCHURTER.

Approvals

The approval mark is used by the testing authorities to certify compliance with the safety requirements placed on electronic products. Approval Reference Type: 2572

	Approval Logo	Certificates	Certification Body	Description
	D ^V E	VDE Approvals	VDE	VDE Certificate Number: 40034368
•	71 °	UL Approvals	UL	UL File Number: E96454
	⊕ _{us}	CSA Approvals	CSA	CSA Certification Record: 27324
((W)	CCC Approvals	CCC	CCC Certificate Number:

Product standards

Product standards that are referenced

Organization	Design	Standard	Description
<u>IEC</u>	Designed according to	IEC 60320-1	Appliance couplers for household and similar general purposes
(UL)	Designed according to	UL 498	Standard for Attachment Plugs and Receptacles
CSA Group	Designed according to	CSA C22.2 no. 42	General Use Receptacles, Attachment Plugs, and Similar Wiring Devices

Application standards

Application standards where the product can be used

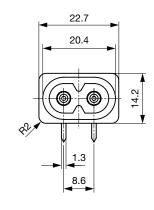
Organization	Design	Standard	Description
<u>IEC</u>	Designed for applications acc.	IEC/UL 60950	IEC 60950-1 includes the basic requirements for the safety of information technology equipment.

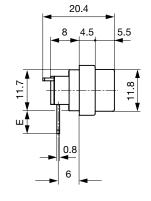
Compliances

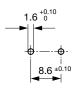
The product complies with following Guide Lines

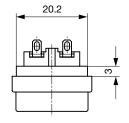
Identification	Details	Initiator	Description
C€	CE declaration of conformity	SCHURTER AG	The CE marking declares that the product complies with the applicable requirements laid down in the harmonisation of Community legislation on its affixing in accordance with EU Regulation 765/2008.
RoHS	RoHS	SCHURTER AG	Directive RoHS 2011/65/EU, Amendment (EU) 2015/836
5	China RoHS	SCHURTER AG	The law SJ / T 11363-2006 (China RoHS) has been in force since 1 March 2007. It is similar to the EU directive RoHS.
REACH	REACH	SCHURTER AG	On 1 June 2007, Regulation (EC) No 1907/2006 on the Registration, Evaluation, Authorization and Restriction of Chemicals 1 (abbreviated as "REACH") entered into force.

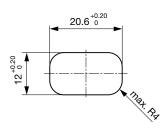
Dimensions [mm]





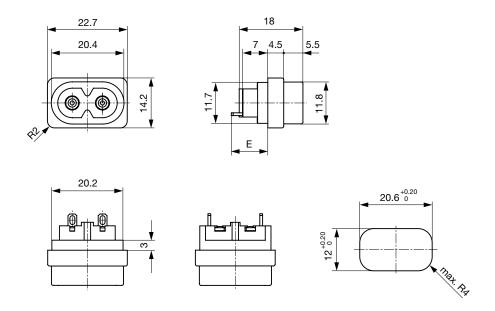






- $\label{eq:energy} \begin{array}{l} E = PCB \ terminal \ standard \ (additional \ solder): 6.8 \ mm \\ E = PCB \ terminal \ short \ (additional \ solder): 0.6 \ mm \end{array}$
- E = PCB terminal long (additional solder): 15.8 mm
- E = PCB terminal standard: 6.5 mm
- E = PCB terminal short: 5.0 mm
- E = PCB terminal long: 7.6 mm

Quick connect or solder terminal in orientation A (horizontal) or B (vertical)

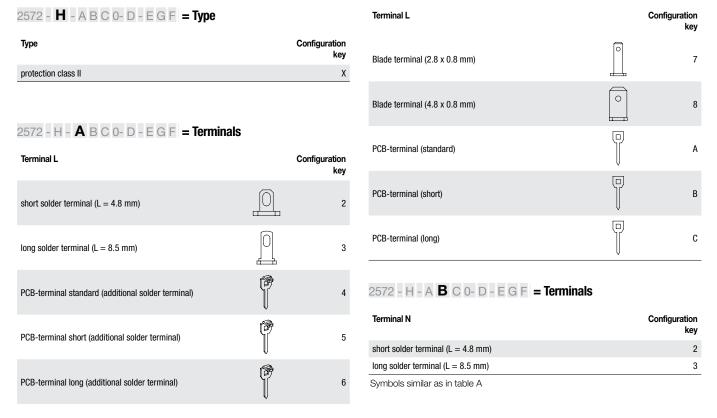


- E = Solder terminal short: 10.5 mm
- E = Solder terminal long: 14.2 mm
- E = Quick-connect terminal 2.8x0.8 mm: 16.5 mm
- E = Quick-connect terminal 4.8x0.8 mm: 15.0 mm (only orientation B)

Config. Code

2572 - H - A B C 0- D - E G F

The characters are placeholders for the correspondingly keys of selections from the key tables.



Terminal N	Configuration key
PCB-terminal standard (additional solder terminal)	4
PCB-terminal short (additional solder terminal)	5
PCB-terminal long (additional solder terminal)	6
Blade terminal (2.8 x 0.8 mm)	7
Blade terminal (4.8 x 0.8 mm)	8
PCB-terminal (standard)	Α
PCB-terminal (short)	В
PCB-terminal (long)	С
Symbols similar as in table A	

Color	Configuration key
Grey	В
White	D

2572 - H - A B C 0- D - **E** G F = **Style**

Style	Configuration key
insert type	5

2572 - H - A B C 0- D - E **G** F = **Dimension S**

Dimension "S"	Configuration key
00	

The dimension "S" is displayed in (1/10 mm). This information is also valid for the order code

2572 - H - A B C O- D - E G F = Orientation of Terminals

Orientation of Terminals	Configuration key
horizontal	Α
vertical	В

2572 - H - A B C 0- D - E G F = Terminals

Terminal Ground	Configuration key
without terminal	0
Symbols similar as in table A	

2572 - H - A B C 0- **D** - E G F **= Color**

Color	Configuration key
Black	А

All Variants

Terminals L / N	Orientation of Ter- minals	Color	Style	Config. Code	Order Number	_
short solder terminal ($L = 4.8 \text{ mm}$)	horizontal	Black	insert type	2572-X-2200-A-500A	6160.0008	
PCB-terminal short (additional solder terminal)	horizontal	Black	insert type	2572-X-5500-A-500A	6160.0009	
PCB-terminal long (additional solder terminal)	horizontal	Black	insert type	2572-X-6600-A-500A	6160.0010	
Blade terminal (4.8 x 0.8 mm)	vertical	Black	insert type	2572-X-8800-A-500B	6160.0026	
PCB-terminal (long)	horizontal	Black	insert type	2572-X-CC00-A-500A	6160.0030	
PCB-terminal (short)	horizontal	Black	insert type	2572-X-BB00-A-500A	6160.0044	

The listet variants should be available from stock Other versions on request www.schurter.com/contact

Most Popular.

Availability for all products can be searched real-time:https://www.schurter.com/en/Stock-Check/Stock-Check-SCHURTER

Packaging unit 100 Pcs

Accessories

Description



Mating Outlets/Connectors

Category / Description

Power Cord Overview complete



Cord Sets 2.5 A, IEC Connector, Black, 2.0 m, H03WH2-F 2x0,75mm2, Connector IEC C7, 001500 mm, H03WH2-F 2x0, C000 mm, H03WH2-F 2

6013.0474

Cord Sets 2.5 A, IEC Connector, Black, 4.0 m, H03WH2-F 2x0,75mm2, Connector IEC C7, 001500 mm, H05WH2-F2G0.75, black

6013.0478

Power Cord further types to 2572



Power Supply Cord Overview complete

Cord Sets 2.5 A, North America, Black, 2.0 m, SVT 2x18AWG, Connector IEC C7, 002500 mm, NISPT-2, black	6010.5274			
Cord Sets 2.5 A, North America, Black, 4.0 m, SVT 2x18AWG, Connector IEC C7, 002500 mm, NISPT-2, black				
Power Supply Cord further types to 2572				