
# Microwave Single Layer X7S Capacitors



## **Z** Dielectric With and Without Borders



#### Sample kits are available

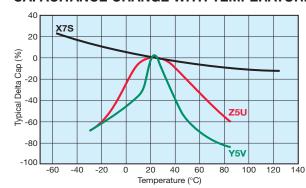
Z Dielectric KIT Catalog # KITSLCZDIESAMPL includes 10 each:
GH015Z101MA6N, GH025Z221MA6N,
GH035Z471MA6N, GH045Z102MA6N
Samples of individual P/N's are also available

#### **GENERAL INFORMATION**

This grain boundary barrier layer (GBBL) system was developed as a replacement for conventional Z5U/Y5V dielectrics. With X7S temperature characteristics, the Z Series offers not only a significant improvement over the TCC of these two dielectrics, but does so over a much wider operating range of -55C to +125°C. Voltage ratings of 50 and 100VDC are available.

The Z Series is offered in a range of five dielectric constants (2,500, 5,000, 9,000, 14,000 and 18,000) and products are available with & without borders.

#### **CAPACITANCE CHANGE WITH TEMPERATURE**



**DIMENSIONS: inches (millimeters)** 

	GH/GB01	GH/GB02	GH/GB03	GH/GB04	GH/GB05	GH/GB06				
(L) Length	.015±.005	.025±.005	.035±.005	.050±.010	.070±.010	.090±.010				
	(.381±.127) (.635±.127)		(.889±.127)	(1.27±.254)	(1.78±.254)	(2.29±.254)				
(T) Thickness	.007+.002,001 (.178+.051,025)									
(B) Border	.002±.001 (.051±.025)									

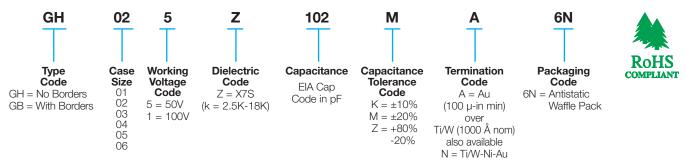
#### **Z DIELECTRIC GH WITHOUT BORDERS**

Cap (pF)		Cap (pF)		Cap (pF)		Cap (pF)		Cap (pF)		Cap (pF)	
Min	Max	Min	Max	Min	Max	Min	Max	Min	Max	Min	Max
20	200	35	470	80	800	150	2000	300	3000	500	4700

### **Z DIELECTRIC GB WITH BORDERS**

Cap (pF)		Cap (pF)		Cap (pF)		Cap (pF)		Cap (pF)		Cap (pF)	
Min	Max	Min	Max	Min	Max	Min	Max	Min	Max	Min	Max
20	150	30	390	70	700	140	1800	280	2700	470	4500

#### **HOW TO ORDER**



Note: GH/GB01 & 02 above replace GH/GB10, 15, 20 & 25 and are slightly different dimensionally. Contact factory for details. GH/GB03, 04, 05 & 06 replace GH/GB35, 50, 70 & 90 respectively and are dimensionally identical.

