

Please be informed that the data shown in this PDF Document is generated from our Online Catalog. Please find the complete data in the user's documentation. Our General Terms of Use for Downloads are valid (http://phoenixcontact.com/download)



Connector, 8-position, Socket straight M12, A-coded, Screw connection, knurl material: Zinc die-cast, nickelplated, cable gland Pg11, external cable diameter 8 mm ... 10 mm

Your advantages

- ${\ensuremath{\,^{\scriptstyle\blacksquare}}}$ Safe use in the field, thanks to a high degree of protection
- Flexible: connectors for on-site assembly
- Screw connection: proven connection technology for a large selection of different conductors



Key Commercial Data

Packing unit	1 pc
GTIN	4 046356 904667
GTIN	4046356904667

Technical data

Dimensions

Diameter housing	20 mm
Length	60.4 mm
External cable diameter	8 mm 10 mm
Stripping length of the sheath	20 mm
Stripping length of the individual wire	5 mm

Ambient conditions

Ambient temperature (operation)	-40 °C 85 °C (Plug / socket)
Degree of protection	IP67

General

Note	NOTE: Observe the permissible bending radii when laying conductors, since the degree of protection may be put in jeopardy if the bending forces are too high. Alleviate mechanical loads upstream of the connector, e.g. by using cable ties.
	connector, e.g. by using cable ties.



Technical data

General

Rated current at 40°C	2 A
Rated voltage	30 V AC
	30 V DC
Number of positions	8
Color handle area	black
Insulation resistance	\geq 100 MΩ
Coding	A - standard
Standards/regulations	M12 connector IEC 61076-2-101
Status display	No
Overvoltage category	
Degree of pollution	3
Connection method	Screw connection
Conductor cross section	0.25 mm ² 0.5 mm ² (without ferrule)
	0.14 mm ² 0.34 mm ² (with ferrule)
	0.25 mm ² 0.5 mm ² (solid)
Conductor cross section AWG	24 20 (without ferrule)
	26 22 (with ferrule)
Insertion/withdrawal cycles	≥ 100
Torque	0.4 Nm (M12 knurl)
	0.2 Nm (Screw terminal blocks)
	1.5 Nm 2 Nm (Pressure screw with sleeve housing)
Tightening torque	Screw plug insert with sleeve housing as far it will go
Assembly instructions	The wires can be connected both with ferrules and without ferrules
Material	
Flammability rating according to UL 94	НВ
Contact material	CuZn
Contact surface material	Au
Contact carrier material	PA
Material of grip body	PA
Material, knurls	Zinc die-cast, nickel-plated

Standards and Regulations

Sealing material

Standard designation	M12 connector
Standards/regulations	IEC 61076-2-101
Flammability rating according to UL 94	НВ

NBR

Environmental Product Compliance

REACh SVHC	Lead 7439-92-1
China RoHS	Environmentally Friendly Use Period = 50

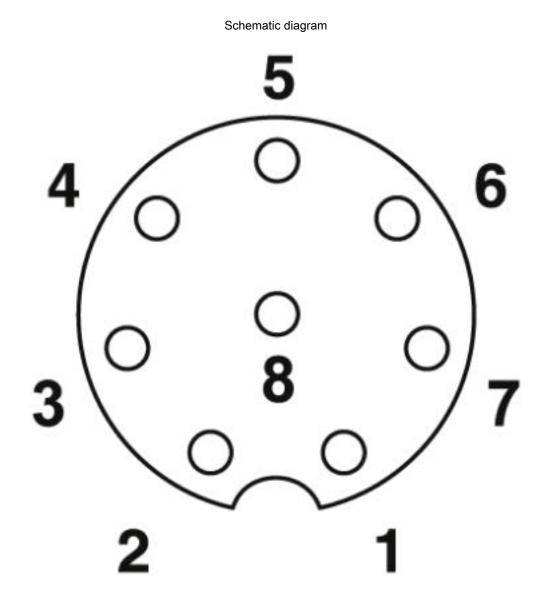


Technical data

Environmental Product Compliance

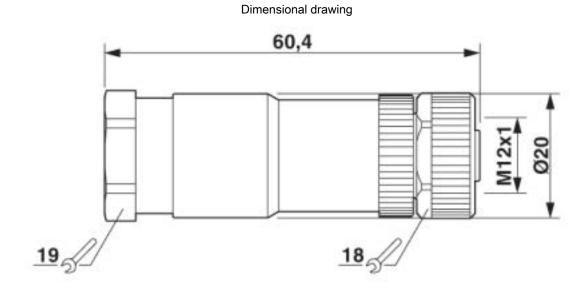
For details about hazardous substances go to tab "Downloads",
I of details about hazardous substances go to tab Downloads ,
Category "Manufacturer's declaration"

Drawings



Pin assignment M12 socket, 8-pos., A-coded, view female side



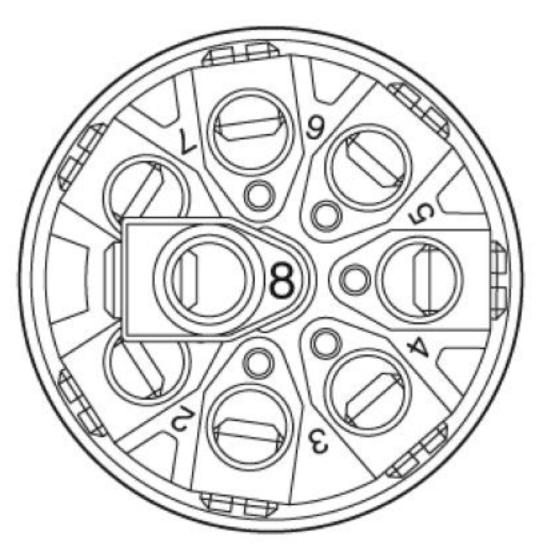


M12 x 1 socket, straight

09/05/2019 Page 4 / 6



Schematic diagram



Cable connection side M12 (screw connection)

Approvals

Approvals

Approvals

EAC

Ex Approvals

Approval details



EHE

Approvals

EAC

EAC-Zulassung

Phoenix Contact 2019 © - all rights reserved http://www.phoenixcontact.com

PHOENIX CONTACT GmbH & Co. KG Flachsmarktstr. 8 32825 Blomberg Germany Tel. +49 5235 300 Fax +49 5235 3 41200 http://www.phoenixcontact.com