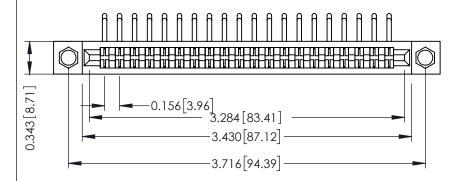
Mounting Option .156 (3.96) Dia. Mounting Holes **Contact Detail**

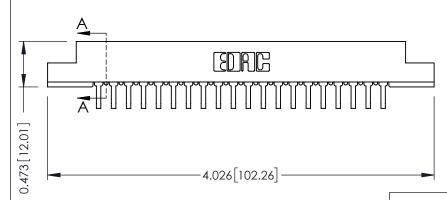
90 Degree Bend (Code 422 and 440 Contacts) .156 [3.96] Contact Spacing x .200 [5.08] Row Spacing THIS IS A C.A.D. GENERATED DRAWING DO NOT MAKE MANUAL REVISIONS TO MASTER.



ISSUE NUMBER

ORIGINAL

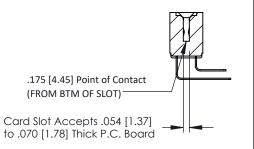




SECTION A-A

307 ENG MASTER

DATE: AUG. 11/09



J.LEE

ACAD REFERENCE NO.

DRAWN:

307 / 357 Card Edge Connector Part Number: 357-020-459-104

YOUR CONNECTION TO QUALITY & SERVICE

EDAC INC TORONTO, ONTARIO CANADA

THESE DRAWINGS AND SPECIFICATIONS ARE THE PROPERTY OF EDAC INC.,AND SHALL NOT BE REPRODUCED, OR COPIED OR USED AS THE BASIS FOR THE MANUFACTURE OR SALE OF APPARATUS WITHOUT WRITTEN PERMISSION.

CHECKED: DATE: OF 3 SCALE: SHEET DRAWING NUMBER **ISSUE** 307 Assembly

See Accompanying Pages for:

- **Contact Bend Details**
- **Mounting Options**



