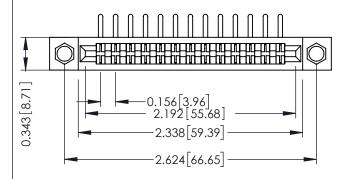
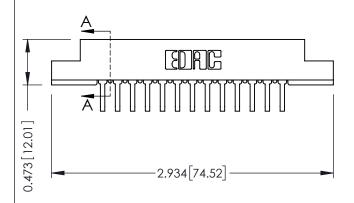
Mounting Option .156 (3.96) Dia. Mounting Holes **Contact Detail**

90 Degree Bend (Code 522 and 540 Contacts) .156 [3.96] Contact Spacing x .200 [5.08] Row Spacing THIS IS A C.A.D. GENERATED DRAWING DO NOT MAKE MANUAL REVISIONS TO MAS

ORIGINAL





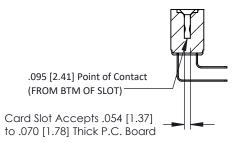
See Accompanying Pages for:

- Contact Bend Details
- Mounting Options

SECTION A-A

307 ENG MASTER
DATE: AUG. 11/09

SHEET 1 OF 3



J.LEE

307 Assembly

NTS

307 / 357 Card Edge Connector			Α
Part Number: 357-026-558-204			D
FUIT NUTIDEL. 337-026-336-204		С	
EDAC INC	THESE DRAWINGS AND SPECIFICATIONS ARE THE PROPERTY OF EDAC INCAND	S	
1 1 11 1 111 1 111 1 1), ONTARIO Nada	SHALL NOT BE REPRODUCED, OR COPIED OR USED AS THE BASIS FOR THE	D
	14/10/1	MANUFACTURE OR SALE OF APPARATUS	
YOUR CONNECTION TO QUALITY	& SERVICE	WITHOUT WRITTEN PERMISSION.	



