
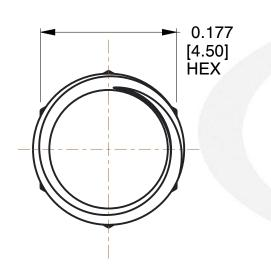
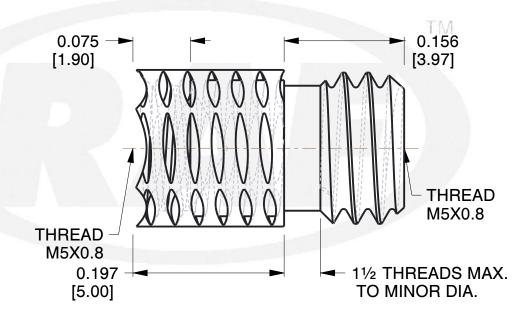
REV	CHANGE	DATE	DRN	СНК
	Drawn	02/08/17	SJ	Т







NOTES:

- 1. Material: Aluminum
- 2. Finish:
- 3. ASME Y14.5M 2009
- 4. All Drawing Dimensions are in Inches [mm]
- 5. Unless otherwise specified; Edge Breaks, Radii or Countersinks 0.005-0.015



95 Silvermine Rd., Seymour CT 06483 Tel: 203-888-2133, Fax: 203-888-9860 This Drawing is the Property of RAF. It contains confidential, proprietary information that is RAF property. Do not disclose to or duplicate for others except as authorized by RAF.

TOLERANCES
ALL DIMENSIONS ARE INCHES
(UNLESS OTHERWISE SPECIFIED
METALLIC
LENGTHE -/ LEINCHEE LOOK

LENGTHS </=: 6 INCHES ± 0.00 LENGTH >: 6 INCHES ±0.010 DIAMETERS: ±0.005 NON-METALLIC

LENGTH: ±0.010 DIAMETERS: ±0.0

INTERNAL THREADS:

MINIMUM THREAD DEPTH

COMPONENT	STAND	STANDOFFS		
		SCALE		
		8.00		
4.5 MM HEX MALE-FEMALE	STANDOFFS	SHEET		
io min riex mixee i emixee	. 01711120110	1 of 1		