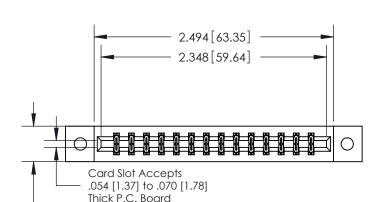
Mounting Option

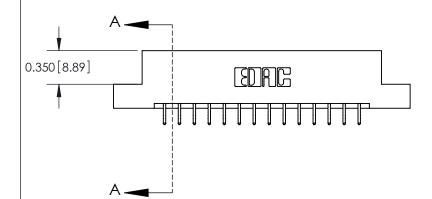
02-.128 (3.25) Dia. Mounting Holes

Contact Detail

556-Extender Board Bend (Code 520 Contacts)

.156 [3.96] Contact Spacing x .200 [5.08] Row Spacing



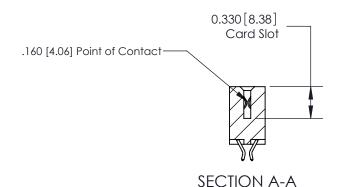


THIS IS A C.A.D. GENERATED DRAWING DO NOT MAKE MANUAL REVISIONS TO MASTER.



ISSUE NUMBER

ORIGINAL



See Accompanying Pages for:

Contact Bend Details

0.370 [9.40]

837/887 Series High Temp Card Edge Connector Part Number: 887-028-556-202



EDAC INC TORONTO, ONTARIO CANADA

THESE DRAWINGS AND SPECIFICATIONS ARE THE PROPERTY OF EDAC INC.,AND SHALL NOT BE REPRODUCED, OR COPIED OR USED AS THE BASIS FOR THE MANUFACTURE OR SALE OF APPARATUS WITHOUT WRITTEN PERMISSION.

| ACAD REFERENCE NO. | 837 ENG MASTER | | |
|--------------------|------------------|--|--|
| DRAWN: J.LEE | DATE: OCT. 06/09 | | |
| CHECKED: | DATE: | | |
| SCALE: NTS | SHEET 1 OF 2 | | |
| DRAWING NUMBER | ISSUE | | |
| 837 Assembly | 1 | | |



ISSUE NUMBER

ORIGINAL

1



| | 837/887 Series High Temp Card Edge Connector | | ACAD REFERENCE | NO. 837 EN | 837 ENG MASTER | |
|---------------------|--|--|----------------|------------------|----------------|--|
| Contact Bend Detail | | DRAWN: J.LEE | DATE: OC | DATE: OCT. 06/09 | | |
| | Confact Bend Defail | | CHECKED: | DATE: | | |
| | EDAC INC THESE DRAWINGS | THESE DRAWINGS AND SPECIFICATIONS | SCALE: NTS | SHEET | 2 OF 2 | |
| | TORONTO, ONTARIO | CANADA OR USED AS THE BASIS FOR THE MANUFACTURE OR SALE OF APPARATUS | DRAWING NUMBER | | ISSUE | |
| | YOUR CONNECTION TO QUALITY & SERVICE | | 837 Assembly | | 1 | |