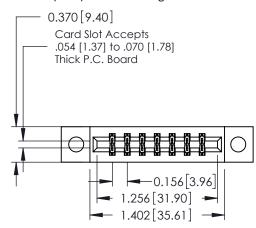
Mounting Option

04-.156 (3.96) Dia. Mounting Holes



Contact Detail

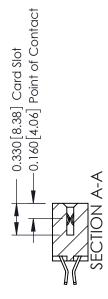
555-Extender Board Bend (Code 500 Contacts) .156 [3.96] Contact Spacing x .200 [5.08] Row Spacing THIS IS A C.A.D. GENERATED DRAWING DO NOT MAKE MANUAL REVISIONS TO MASTER.

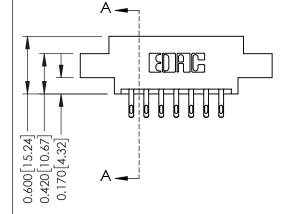


ISSUE NUMBER

ORIGINAL

1





See Accompanying Pages for:

- **Contact Bend Details**
- **Mounting Options**

337 / 387 Series Card Edge Connector
Part Number: 337-014-555-804



EDAC INC TORONTO, ONTARIO CANADA

THESE DRAWINGS AND SPECIFICATIONS ARE THE PROPERTY OF EDAC INC.,AND SHALL NOT BE REPRODUCED, OR COPIED OR USED AS THE BASIS FOR THE MANUFACTURE OR SALE OF APPARATUS WITHOUT WRITTEN PERMISSION.

ACAD REFERENCE NO.	337 ENG MASTER		
DRAWN: J.LEE	DATE: OCT. 06/09		
CHECKED:	DATE:		
SCALE: NTS	SHEET	OF 3	
DRAWING NUMBER		ISSUE	
337 Assembly		1	



ISSUE NUMBER

ORIGINAL

1



337 / 387 Series Card Edge Connector Contact Bend Detail		ACAD REFERENCE NO.	337 ENG	G MASTER
		DRAWN: J.LEE	DATE: OC	T. 06/09
		CHECKED:	DATE:	
EDAC INC THESE DRAWINGS AND SPECIFICATIONS ARE THE PROPERTY OF EDAC INC. AND	SCALE: NTS	SHEET	2 OF 3	
TORONTO, ONTARIO CANADA	SHALL NOT BE REPRODUCED, OR COPIED OR USED AS THE BASIS FOR THE	DRAWING NUMBER		ISSUE
YOUR CONNECTION TO QUALITY & SERVICE	MANUFACTURE OR SALE OF APPARATUS WITHOUT WRITTEN PERMISSION.	337 Assembly		1

