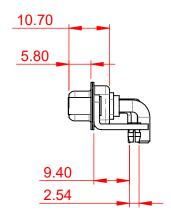


| TOLERANCE<br>UNLESS OTHERWISE<br>SPECIFIED |       |  |  |  |
|--|-------|--|--|--|
| .X   | ±0.25 |  |  |  |
| .XX  | ±0.13 |  |  |  |
| .XXX                                       | ±0.05 |  |  |  |

THIS IS A C.A.D. GENERATED DRAWING DO NOT MAKE MANUAL REVISIONS TO MASTER.



ISSUE NUMBER ORIGINAL



NOTES:

MATERIAL:

**HOUSING:** THERMOPLASTIC POLYESTER, UL94V-0

SHELL: STEEL, TIN PLATED

**CONTACT:** COPPER ALLOY, GOLD FLASH PLATED

**OPERATING TEMPERATURE:** -55°C ~ 125°C

POWER/CO-AX CONTACT RATING: 30A (CURRENT)

(IF PRESENT)

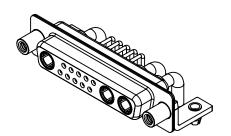
SIGNAL CONTACT CURRENT RATING: 5A PER CONTACT

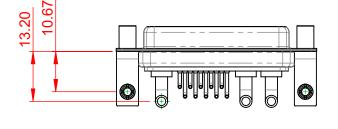
SIGNAL CONTACT RESISTANCE:  $10m\Omega$  MAX.

**INSULATOR RESISTANCE:** 5000MΩ min.

**DIELECTRIC** 

WITHSTANDING VOLTAGE: 1000V AC rms





## **COMBINATION D-SUB**



EDAC INC TORONTO, ONTARIO CANADA

THESE DRAWINGS AND SPECIFICATIONS ARE THE PROPERTY OF EDAC INC..AND SHALL NOT BE REPRODUCED, OR COPIED OR USED AS THE BASIS FOR THE MANUFACTURE OR SALE OF APPARATUS WITHOUT WRITTEN PERMISSION.

| SW REFERENCE NO.: 630 C  | OMBO ASSEMBLY      |  |  |  |  |
|--------------------------|--------------------|--|--|--|--|
| DRAWN: C.B               | DATE: JAN. 01/2019 |  |  |  |  |
| CHECKED:                 | DATE:              |  |  |  |  |
| SCALE: (IN C.A.D. 1:1)   | SHEET 1 OF 2       |  |  |  |  |
| DRAWING NUMBER: 630-13W3 | 3240-3T5 ISSUE     |  |  |  |  |

630-13W3240-3T5

PART NUMBER:



THIS SERIES FULLY CONFORMS TO THE EUROPEAN UNION DIRECTIVES 2011/65/EU FOR RoHS COMPLIANCY.

TOLERANCE UNLESS OTHERWISE SPECIFIED

.X ±0.25 .XX ±0.13 .XXX ±0.05

THIS IS A C.A.D. GENERATED DRAWING DO NOT MAKE MANUAL REVISIONS TO MASTER.



ISSUE NUMBER (1) **ORIGINAL** 

00 2W2

2WK2

o€:

5W1

00000 3W3

0000) 3WK3

0...0 7W2

...0...

11W1

00000 5W5

9W4

000::::0

13W3

0:::::::0

..... 21W1

17W2





17W5



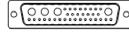
000::::::0 25W3



0000000

21W4





36W4





47W1

## **COMBINATION D-SUB**



EDAC INC TORONTO, ONTARIO CANADA

THESE DRAWINGS AND SPECIFICATIONS ARE THE PROPERTY OF EDAC INC..AND SHALL NOT BE REPRODUCED,OR COPIED OR USED AS THE BASIS FOR THE MANUFACTURE OR SALE OF APPARATUS WITHOUT WRITTEN PERMISSION.

| SW REFERENCE NO.:        | ERENCE NO.: 630 COMBO ASSEMBLY |         |      |       |      |    |
|--------------------------|--------------------------------|---------|------|-------|------|----|
| DRAWN: C.B               |                                | DATE:   | JAN. | 01/20 | 19   |    |
| CHECKED:                 |                                | DATE:   |      |       |      |    |
| SCALE: N.T.S             |                                | SHEET   | 2    | OF    | 2    |    |
| DRAWING NUMBER: 630-13W3 |                                | 3240-3T | 5    |       | ISSL | JE |

630-13W3240-3T5

PART NUMBER:

THIS SERIES FULLY CONFORMS TO THE EUROPEAN UNION DIRECTIVES 2011/65/EU FOR RoHS COMPLIANCY.

COMPLIANT