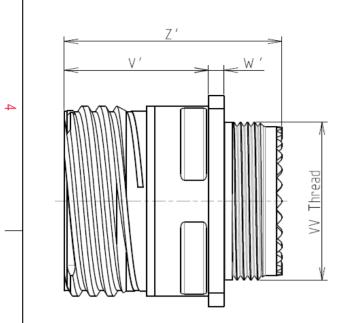

т	۵	п –	m	0	







LAYOUT SHOWN AS

Keying Shown as example

CHARACTERISTICS

BASIC SERIES:

SHELL SIZE : 17

PLATING : M = Nickel

Н

SHELL TYPE : Square Flange Receptacle

CONTACT TYPE : Standard Crimp Contact

ω

-Standard : Based on MIL-DTL-38999 Series III

	-Shell Material	: Composite			
N	-Shell Plating	: Nickel			
	-Insulator	: Thermoplastic			
	-Contacts	: Copper Alloy			
	-Seals & Grommet	: Silicon Elastomer			
	-Contact Plating	: Gold over copper Alloy 0.8μm minimum			
	-Durability	: 500 Mating cycles			
	-Delivered without Souriau contacts				
	-Temperature Range	_: -65°C to +200°C			
	-Salt Spray	: 2000 hours			
	-Mass	: 24.7 g ± 10%			

8D 0

G

17

Μ

08

S

F

N L

Dim	Nominal
Р	3.25±0.2
PP	4.93±0.2
R1	26.97
R2	24.61
S	33.3±0.3
V'	19.5+1.4/-0
W'	2.1/3.65
Ζ'	32 Max
VV THREAD	M25x1-6g

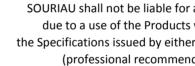
Delivered W/O Contacts

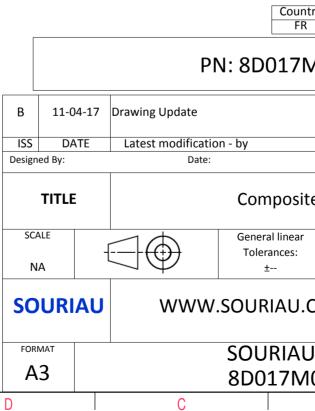
CONTACT LAYOUT : 17-08

CONTACT TYPE : SOCKET(500 Matings)

Е

ORIENTATION : N





	Ξ		A		
	R				4
					3
	AMPLE non-conformit	y or damage			
er of t	ch does not co he Parties or b on, technical no	by a third par otice.)			
R	Jurisdiction & Control List Not Listed 08SNL				
	1			MOD N°	
ite	Receptacl		R DRAWING ES		
ar	NPRDS / PROJECT 859				
	.COM This document is the property of SOURIAU it must not be reproduced or communicated without permission				
	DRG N° 8SNL-C			SHEET 1/2	
	В		А		-

		G	нт —	m		0	
		Contact Layout					Panel Cutor
4	-x ($ \begin{array}{c} \bullet^{+\gamma} \\ \bullet^{A} \\ \bullet^{B} \\ \bullet^{B} \\ \bullet^{B} \\ \bullet^{B} \\ \bullet^{C} \\ \bullet^{+\gamma} \\ \bullet^{C} \\ \bullet^{-\gamma} \\ \bullet^{C} \\ \bullet^{C} \\ \bullet^{-\gamma} \\ \bullet^{C} \\ \bullet^{-\gamma} \\ \bullet^{C} \\ \bullet^{-\gamma} \\ \bullet^{C} \\ \bullet^{-\gamma} \\ \bullet^{C} \\ \bullet^{-\gamma} \\ \bullet^{C} \\ \bullet^{C} \\ \bullet^{C} \\ \bullet^{C} \\ \bullet^{-\gamma} \\ \bullet^{C} \\ \bullet^{$			λ τ	SQUARE FLANGE RECEPTACLE (TYPE REAR MOUNTING	0)
	Contr position A B C D	(mm) (mm) +.000 (0.00) +.236 (5.99) +.128 (3.25) +.086 (2.18) +.220 (5.84) 078 (1.98) +.094 (2.39) 216 (5.49)			¥	Max. thickness panel for receptad	 A le: Type 0: front mo
ယ	size no. co	230 (5.84)078 (1.98) 128 (3.25) +.086 (2.18)				Q	Dim ØA ØAA R1 ØT
						SOURIAU shall not b due to a use of th the Specifications issu (professional	he Products w
N							Count FR 8D017N
					B 11-04-1 ISS DATE Designed By:		 Эү
					TITLE SCALE NA		Composite General linear Tolerances: ±
					FORMAT A3	S	OURIAU
	Н	G	F	E	D	8 C	D017M

