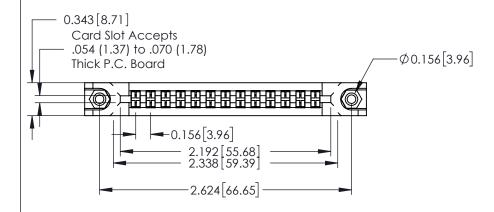
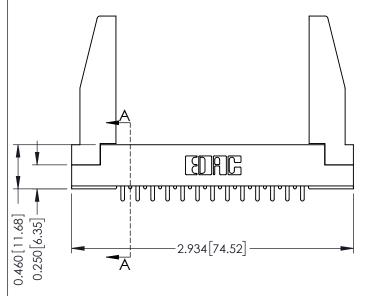
Mounting Option 178-In-Line Card Guides

Contact Detail

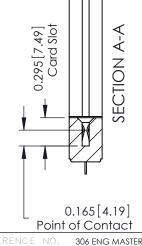
521-P.C. Tail .037x.015(0.94x0.38) - Tail LG.=.125(3.18) .156 [3.96] Contact Spacing with Single Centreline Row





See Accompanying Pages for:

- **Mounting Options**
- **Features and Specifications**



306 / 316 / 356 Card Edge Connector Part Number: 306-013-521-178

YOUR CONNECTION TO QUALITY & SERVICE

CANADA

DATE: SEPT. 14/09 J.LEE SHEET 1 OF 2 NTS

306 Assembly

