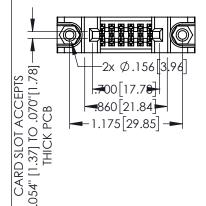
<u>Contact Dimensions:</u>
525-P.C. Tail .018 Sq.(0.46 Sq.) - Tail LG=.150(3.81)
.100 (2.54) Contact Spacing x .200 (5.08) Row Spacing

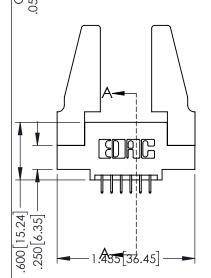
.160[4.06] POINT OF CONTACT CARD SLOT

330 8.38

SECTION A-A

1





- INSULATOR MATERIAL: THERMOPLASTIC PBT BLACK, UL 94V-0
- CONTACT MATERIAL; COPPER TIN ALLOY CONTACT PLATING: GOLD ON THE MATING AREA, TIN PLATING ON THE CONTACT TAILS, NICKEL UNDERPLATE

345/395 SERIES CARD EDGE CONNECTOR PART NUMBER: 345-012-525-588



	ACAD REFERENCE NO	. 345-ENG	G-MASTER
	DRAWN: R.STA.MONICA	DATE: MA	Y.16/2017
	CHECKED:	DATE:	
	SCALE: 1:1	SHEET '	OF 2
)	DRAWING NUMBER		ISSUE
	345-ENG-MASTER		1



.157 [4]

.107 [2.72] .082 [2.08]

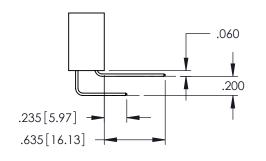
.232 [5.89] .125(3.18) to .210(5.33) Outside Tails .045(1.14) to .060(1.52)

.125(3.18) to .210(5.33) Outside Tails .045(1.14) to .060(1.52)

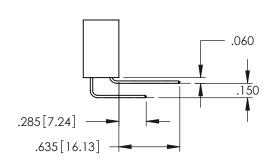
Between Tails

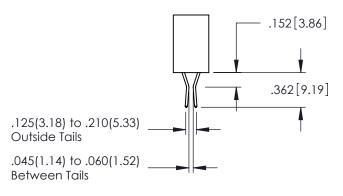
Contact Code 555

Contact Code 556



Between Tails





Contact Code 558

Contact Code 559

Contact Code 560

INSULATOR MATERIAL: THERMOPLASTIC POLYESTER, UL 94V-0 DAP MATERIAL AVAILABLE UPON REQUEST

CONTACT MATERIAL; COPPER ALLOY CONTACT PLATING: GOLD ON THE MATING AREA, TIN PLATING ON THE CONTACT TAILS, NICKEL UNDERPLATE

345/395 SERIES CARD EDGE CONNECTOR CONTACT CODE 555,556,558,559,560 DIMENSIONS

YOUR CONNECTION TO QUALITY & SERVICE

	ACAD REFE	RENCE NO	. 345-EN	G-MASTER
	DRAWN: R.ST	A.MONICA	DATE:MA	AY.16/2017
	CHECKED:		DATE:	
	SCALE:	1:1	SHEET	2 OF 2
D	DRAWING N	UMBER		ISSUE

345-ENG-MASTER