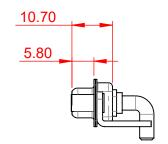


| TOLERANCE<br>UNLESS OTHERWISE<br>SPECIFIED |       |  |  |
|--|-------|--|--|
| .X   | ±0.25 |  |  |
| .XX  | ±0.13 |  |  |
| .XXX                                       | ±0.05 |  |  |

THIS IS A C.A.D. GENERATED DRAWING DO NOT MAKE MANUAL REVISIONS TO MASTER.



ISSUE NUMBER ORIGINAL



NOTES:

MATERIAL:

**HOUSING:** THERMOPLASTIC POLYESTER, UL94V-0

SHELL: STEEL, TIN PLATED

COPPER ALLOY, GOLD FLASH PLATED **CONTACT:** 

**OPERATING TEMPERATURE:** -55°C ~ 125°C

POWER/CO-AX CONTACT RATING: 40A (CURRENT)

(IF PRESENT)

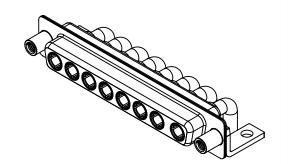
SIGNAL CONTACT CURRENT RATING: 5A PER CONTACT

SIGNAL CONTACT RESISTANCE:  $10m\Omega$  MAX.

**INSULATOR RESISTANCE:** 5000MΩ min.

**DIELECTRIC** 

WITHSTANDING VOLTAGE: 1000V AC rms



10.67 3.20

> THIS SERIES FULLY CONFORMS TO THE EUROPEAN UNION DIRECTIVES 2011/65/EU FOR RoHS COMPLIANCY.





**EDAC INC** TORONTO, ONTARIO CANADA

THESE DRAWINGS AND SPECIFICATIONS ARE THE PROPERTY OF EDAC INC..AND SHALL NOT BE REPRODUCED, OR COPIED OR USED AS THE BASIS FOR THE MANUFACTURE OR SALE OF APPARATUS WITHOUT WRITTEN PERMISSION.

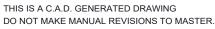
|          | SW REFERENCE NO.: 630 COMBO ASSEMBLY |                    |  |  |  |
|----------|--------------------------------------|--------------------|--|--|--|
|          | DRAWN: C.B                           | DATE: JAN. 01/2019 |  |  |  |
| CHECKED: |                                      | DATE:              |  |  |  |
|          | SCALE: (IN C.A.D. 1:1)               | SHEET 1 OF 2       |  |  |  |
|          | DRAWING NUMBER: 630-8W8-             | 240-4T6 ISSUE      |  |  |  |

630-8W8-240-4T6

PART NUMBER:

**TOLERANCE** UNLESS OTHERWISE SPECIFIED .X ±0.25

.XX ±0.13 .XXX ±0.05





ISSUE NUMBER (1)

**ORIGINAL** 

| 0 | <u></u> | 0 |
|---|---------|---|
|   | 2W2     |   |





5W1

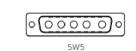









11W1



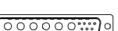




13W3









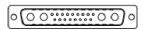
17W5





13W6






21W4









43W2

47W1

## **COMBINATION D-SUB**



EDAC INC TORONTO, ONTARIO CANADA

THESE DRAWINGS AND SPECIFICATIONS ARE THE PROPERTY OF EDAC INC..AND SHALL NOT BE REPRODUCED, OR COPIED OR USED AS THE BASIS FOR THE MANUFACTURE OR SALE OF APPARATUS WITHOUT WRITTEN PERMISSION.

|   | SW REFERENCE NO.: 630 COMBO ASSEMBLY |          |         |      |       |       |   |
|---|--------------------------------------|----------|---------|------|-------|-------|---|
|   | DRAWN: C.B                           |          | DATE:   | JAN. | 01/20 | 19    |   |
|   | CHECKED:                             |          | DATE:   |      |       |       | _ |
| ; | SCALE: N.T.S                         |          | SHEET   | 2    | OF    | 2     | _ |
| ) | DRAWING NUMBER:                      | 630-8W8- | 240-4T6 |      |       | ISSUE |   |

630-8W8-240-4T6

PART NUMBER: