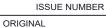
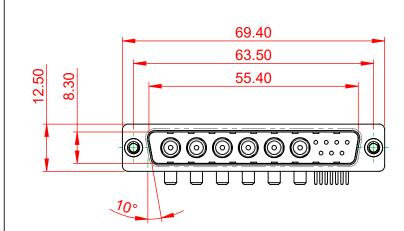


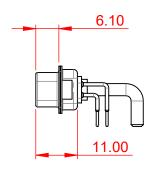
THIS IS A C.A.D. GENERATED DRAWING DO NOT MAKE MANUAL REVISIONS TO MASTER.

| Å |  |
|---|--|
|   |  |



(1)

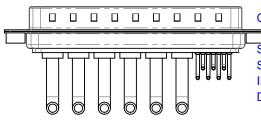




## NOTES:

## MATERIAL:

HOUSING: THERMOPLASTIC POLYESTER, UL94V-0 SHELL: STEEL, NICKEL PLATED CONTACT: COPPER ALLOY, 30µ GOLD PLATING



OPERATING TEMPERATURE: -55°C ~ 125°C

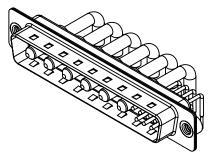
SIGNAL CONTACT CURRENT RATING: 5A PER CONTACT SIGNAL CONTACT RESISTANCE: 10mΩ MAX. INSULATOR RESISTANCE: 5000MΩ min. DIELECTRIC WITHSTANDING VOLTAGE: 1000V AC rms

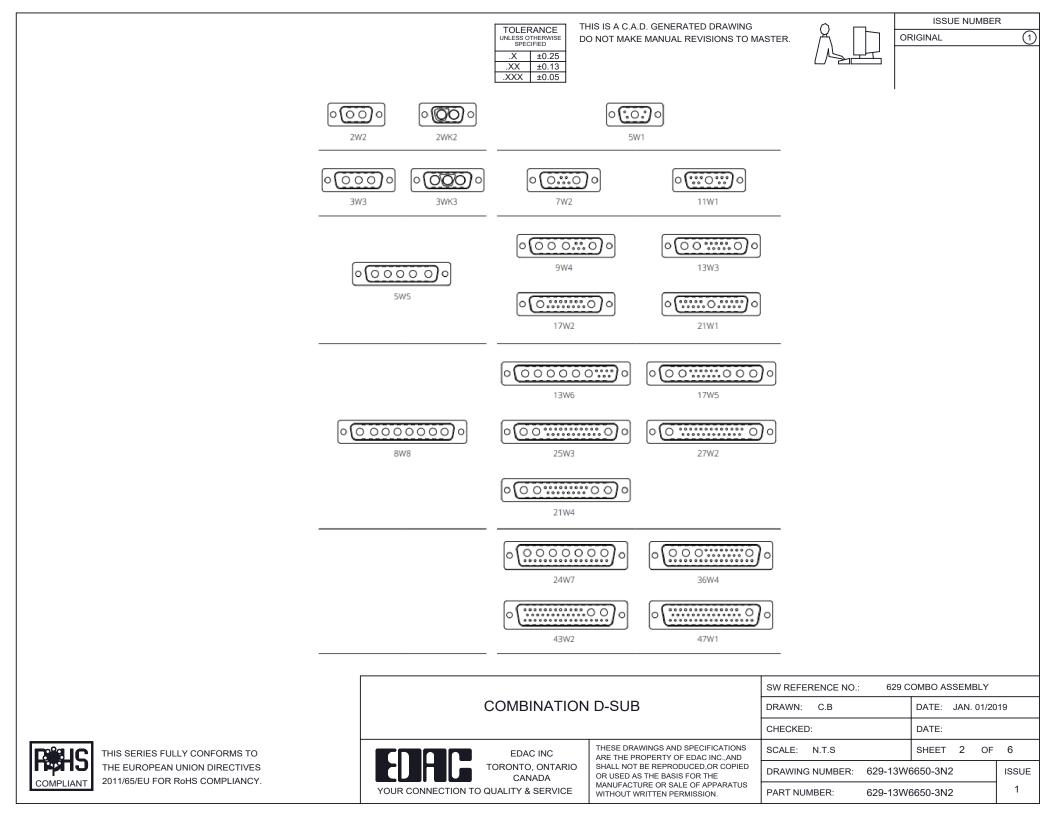
CONTACT CODE 40 POWER CONTACT FOOTPRINT - 13.20mm 40 IS STANDARD AS SHOWN ON SHEETS 3 & 4 CONTACT CODE 50 POWER CONTACT FOOTPRINT - 20.33mm



THIS SERIES FULLY CONFORMS TO THE EUROPEAN UNION DIRECTIVES 2011/65/EU FOR RoHS COMPLIANCY.

|                                      |   | SW REFERENCE NO.: 629 COMBO ASSEMBLY |                  |       |
|--------------------------------------|---|--------------------------------------|------------------|-------|
|                                      |   | DRAWN: C.B                           | DATE: JAN. 01/20 | 19    |
|                                      |   | CHECKED:                             | DATE:            |       |
| EDAC INC                             | THESE DRAWINGS AND SPECIFICATIONS<br>ARE THE PROPERTY OF EDAC INC.,AND  | SCALE: (IN C.A.D. 1:1)               | SHEET 1 OF       | 4     |
| TORONTO, ONTARIO<br>CANADA           | SHALL NOT BE REPRODUCED, OR COPIED<br>OR USED AS THE BASIS FOR THE<br>MANUFACTURE OR SALE OF APPARATUS<br>WITHOUT WRITTEN PERMISSION. | DRAWING NUMBER: 629-13W              | 6650-3N2         | ISSUE |
| YOUR CONNECTION TO QUALITY & SERVICE |   | PART NUMBER: 629-13W                 | 6650-3N2         | 1     |







THIS IS A C.A.D. GENERATED DRAWING DO NOT MAKE MANUAL REVISIONS TO MASTER.



**ISSUE NUMBER** ORIGINAL

(1)

2W2 / 2WK2

3W3 / 3WK3

5W1 Male/Female

7W2 Male/Female





5W5 Male



PCB EDGE

8W8 Male



PCB EDGE



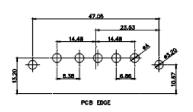
PCB EDGE



27W2 Male/Female

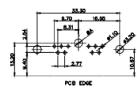
21W4 Male/Female

5W5 Female



8W8 Female



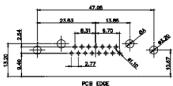


22.70 2.77 PCB EDGE

21W1 Male/Female



CURRENT RATING / ØA 10A / 2.2 20A / 3.3 30A / 3.7 40A / 4.2

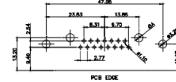


OR USED AS THE BASIS FOR THE

WITHOUT WRITTEN PERMISSION.

629 COMBO ASSEMBLY SW REFERENCE NO. C.B DATE: JAN. 01/2019 DRAWN: CHECKED: DATE: THESE DRAWINGS AND SPECIFICATIONS SHEET 3 OF 4 SCALE: N.T.S ARE THE PROPERTY OF EDAC INC..AND SHALL NOT BE REPRODUCED, OR COPIED 629-13W6650-3N2 DRAWING NUMBER: ISSUE MANUFACTURE OR SALE OF APPARATUS 1 PART NUMBER: 629-13W6650-3N2





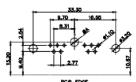
THIS SERIES FULLY CONFORMS TO THE EUROPEAN UNION DIRECTIVES 2011/65/EU FOR RoHS COMPLIANCY. COMPLIANT

| YOUR CONNECTION TO | EDAC INC<br>TORONTO, ONTARIO<br>CANADA<br>D QUALITY & SERVICE |
|--------------------|---|
|                    |   |

COMBINATION D-SUB

17W2 Male/Female

11W1 Male/Female



THIS IS A C.A.D. GENERATED DRAWING TOLERANCE UNLESS OTHERWISE SPECIFIED DO NOT MAKE MANUAL REVISIONS TO MASTER.















13W3 Male





25W3 Male





2.77

24.77

PCB EDGE

31.75

36W4 Female



13W6 Male





30.50

2.77

22,15

20.7

13W6 Female

13W3 Female

.X ±0.25 .XX

±0.13 .XXX ±0.05

## 43W2 Female



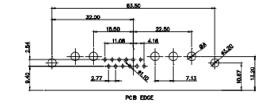
17W5 Male

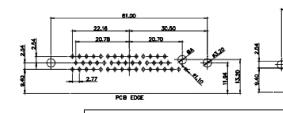




COMBINATION D-SUB



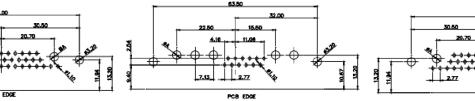




20.7

13.72

PCB EDGE



PCB EDGE

22.1



THIS SERIES FULLY CONFORMS TO THE EUROPEAN UNION DIRECTIVES 2011/65/EU FOR RoHS COMPLIANCY.

| <b>EDAC</b><br>YOUR CONNECTION TO | EDAC INC<br>TORONTO, ONTARIO<br>CANADA<br>QUALITY & SERVICE |
|-----------------------------------|---|

THESE DRAWINGS AND SPECIFICATIONS ARE THE PROPERTY OF EDAC INC., AND SHALL NOT BE REPRODUCED, OR COPIED OR USED AS THE BASIS FOR THE MANUFACTURE OR SALE OF APPARATUS WITHOUT WRITTEN PERMISSION.

| PCB EDAE                |                    |  |
|-------------------------|--------------------|--|
| SW REFERENCE NO.: 629 ( | COMBO ASSEMBLY     |  |
| DRAWN: C.B              | DATE: JAN. 01/2019 |  |
| CHECKED:                | DATE:              |  |
| SCALE: N.T.S            | SHEET 4 OF 4       |  |
| DRAWING NUMBER: 629-13W | /6650-3N2 ISSUE    |  |
| PART NUMBER: 629-13W    | /6650-3N2 1        |  |