Mounting Option

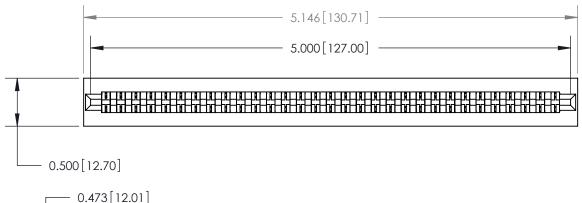
No Mounting Lugs

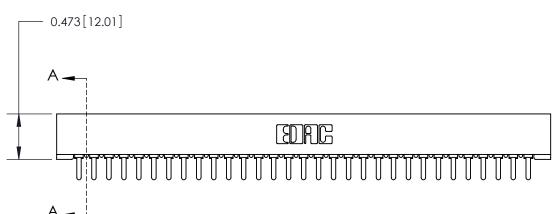
Contact Detail

PC Tail .046x.014(1.17x0.36) - Tail LG=.213(5.41)

.156 [3.96] Contact Spacing x .200 [5.08] Row Spacing

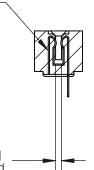






SECTION A-A

.175 [4.45] Point of Contact (Measured from bottom of Card Slot)



Card Slot Accepts .054 [1.37] to .070 [1.78] Thick P.C. Board

See Accompanying Page for:

Contact Bend Details

807/857 Series High Temp Card Edge Connector Part Number: 857-031-421-101

VOLID CON	NECTI	ONI

TO QUALITY & SERVICE WITHOUT WRITTEN PERMISSION.

ACAD REFERENCE NO. 807 ENG MASTER		
DRAWN: J.LEE	DATE: AUG. 11/09	
CHECKED:	DATE:	
SCALE: NTS	SHEET 1 OF 2	
DRAWING NUMBER	ISSUE	

807 Assembly

