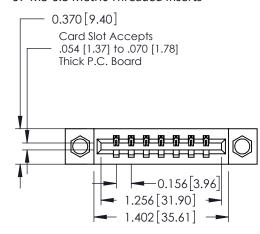
## **Mounting Option**

07-M3-0.5 Metric Threaded Inserts



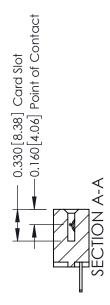
## **Contact Detail**

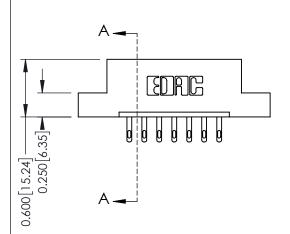
500-Wire Hole .050x.025(1.27x0.64) - Tail LG=.260(6.60) DO NOT MAKE MANUAL REVISIONS TO MASTER. .156 [3.96] Contact Spacing x .200 [5.08] Row Spacing

THIS IS A C.A.D. GENERATED DRAWING



ISSUE NUMBER ORIGINAL





## **See Accompanying Pages for:**

- **Contact Bend Details**
- **Mounting Options**

337 / 387 Series Card Edge Connector	
Part Number: 337-007-500-107	



**EDAC INC** TORONTO, ONTARIO CANADA

THESE DRAWINGS AND SPECIFICATIONS ARE THE PROPERTY OF EDAC INC.,AND SHALL NOT BE REPRODUCED,OR COPIED OR USED AS THE BASIS FOR THE MANUFACTURE OR SALE OF APPARATUS WITHOUT WRITTEN PERMISSION.

ACAD REFERENCE NO.	337 ENG MASTER		
DRAWN: J.LEE	DATE: OCT. 06/09		
CHECKED:	DATE:		
SCALE: NTS	SHEET 1 OF 3		
DRAWING NUMBER	ISSUE		
337 Assembly	1		



ISSUE NUMBER

ORIGINAL

1



337 / 387 Series Card Edge	37 / 387 Series Card Edge Connector		337 ENG	G MASTER
Contact Bend Detail		DRAWN: J.LEE	DATE: OC	T. 06/09
		CHECKED:	DATE:	
TORONTO, ONTARIO ARET SHALL OR US MANU	ARE THE PROPERTY OF EDAC INC.,AND	SCALE: NTS	SHEET	2 <b>OF</b> 3
		DRAWING NUMBER		ISSUE
		337 Assembly		1

