Mounting Option 01-No Mounting Lugs **Contact Detail**

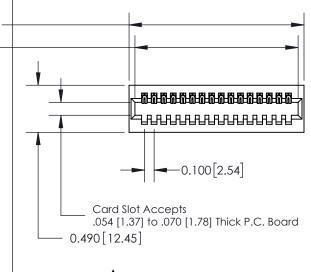
540-Wire Wrap .025 Sq.(0.64 Sq.) - Tail LG=.560(14.22) .100 [2.54] Contact Spacing x .300 [7.62] Row Spacing

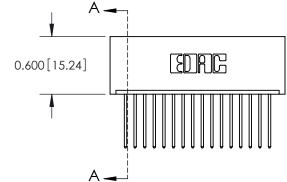
THIS IS A C.A.D. GENERATED DRAWING
DO NOT MAKE MANUAL REVISIONS TO MASTER.

SUE NUMBER

ORIGINAL

-0.600[15.24]





See Accompanying Page for: Mounting Options

SECTION A-A

325 Card Edge Connector			ACAD REFERENCE NO. 325 ENG MASTER			
Part Number: 325-016-540-101		DRAWN:	J.LEE	DATE: O	CT. 06/09	
		CHECKED:		DATE:		
EDAC INC	DIVILE NOT DE NET NODOGED, ON GOTTED	SCALE:	NTS	SHEET	1 OF 2	
TORONTO, ONTARIO		DRAWING	NUMBER		ISSUE	
CANADA OR USED AS THE BASIS FOR THE MANUFACTURE OR SALE OF APPARATL WITHOUT WRITTEN PERMISSION.		3	325 Assembly		1	

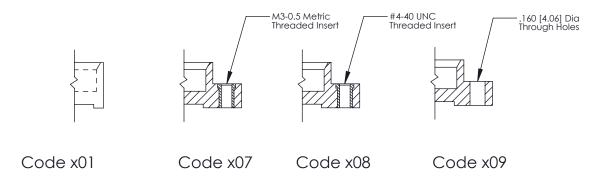
THIS IS A C.A.D. GENERATED DRAWING
DO NOT MAKE MANUAL REVISIONS TO MASTER.



SSUE NUMBER

DRIGINAL

1



325 Card Edge Connector Mounting Options		ACAD REFERENCE NO. 325 ENG MASTER				
		DRAWN:	J.LEE	DATE: O	CT. 06/09	
	Mourning Opnors		CHECKED:		DATE:	
	THESE DRAWINGS AND SPECIFICATIONS	SCALE:	NTS	SHEET 2	2 OF 2	
	TORONTO, ONTARIO ARE THE PROPERTY OF EDAC INC., AND SHALL NOT BE REPRODUCED, OR COPIED OR USED AS THE BASIS FOR THE	DRAWING	NUMBER		ISSUE	
YOUR CONNECTION TO QUALITY & SERV	CANADA	MANUFACTURE OR SALE OF APPARATUS	3	25 Assembly		1