Mounting Option
.156 (3.96) Dia. Mounting Holes

Contact Detail

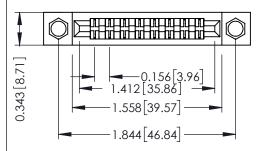
Wire Wrap .046x.013(1.17x0.33) - Tail LG=.708(17.98) .156 [3.96] Contact Spacing x .200 [5.08] Row Spacing

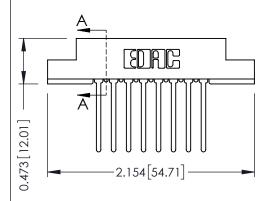
THIS IS A C.A.D. GENERATED DRAWING
DO NOT MAKE MANUAL REVISIONS TO MAS

ER.

133UL NUMBER

ORIGINAL





See Accompanying Pages for:

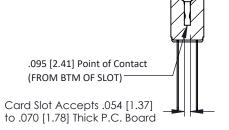
- Contact Bend Details
- Mounting Options

SECTION A-A

307 ENG MASTER

DATE: AUG. 11/09

SHEET 1 OF 3



307 / 357 Card Edge Connector Part Number: 357-016-440-204			ACAD REFERENCE NO	
			DRAWN:	J.LEE
			CHECKED:	
1 { 1	INC	THESE DRAWINGS AND SPECIFICATIONS ARE THE PROPERTY OF EDAC INCAND	SCALE:	NTS
TORONTO,		HALL NOT BE REPRODUCED, OR COPIED RESERVED THE	DRAWING	NUMBER
	IADA & SERVICE	MANUFACTURE OR SALE OF APPARATUS WITHOUT WRITTEN PERMISSION.	3	07 Assembly



