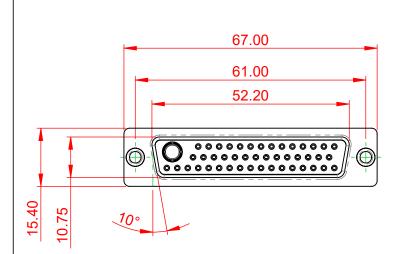


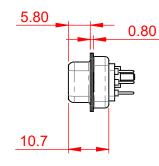
THIS IS A C.A.D. GENERATED DRAWING DO NOT MAKE MANUAL REVISIONS TO MASTER.



ISSUE NUMBER

(1)





## 

NOTES:

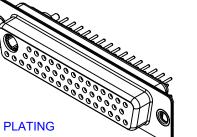
MATERIAL:

HOUSING: THERMOPLASTIC POLYESTER, UL94V-0 SHELL: STEEL, Sn or Ni PLATED CONTACT: COPPER ALLOY SEE ORDERING GUIDE FOR PLATING

OPERATING TEMPERATURE: -55°C ~ 125°C

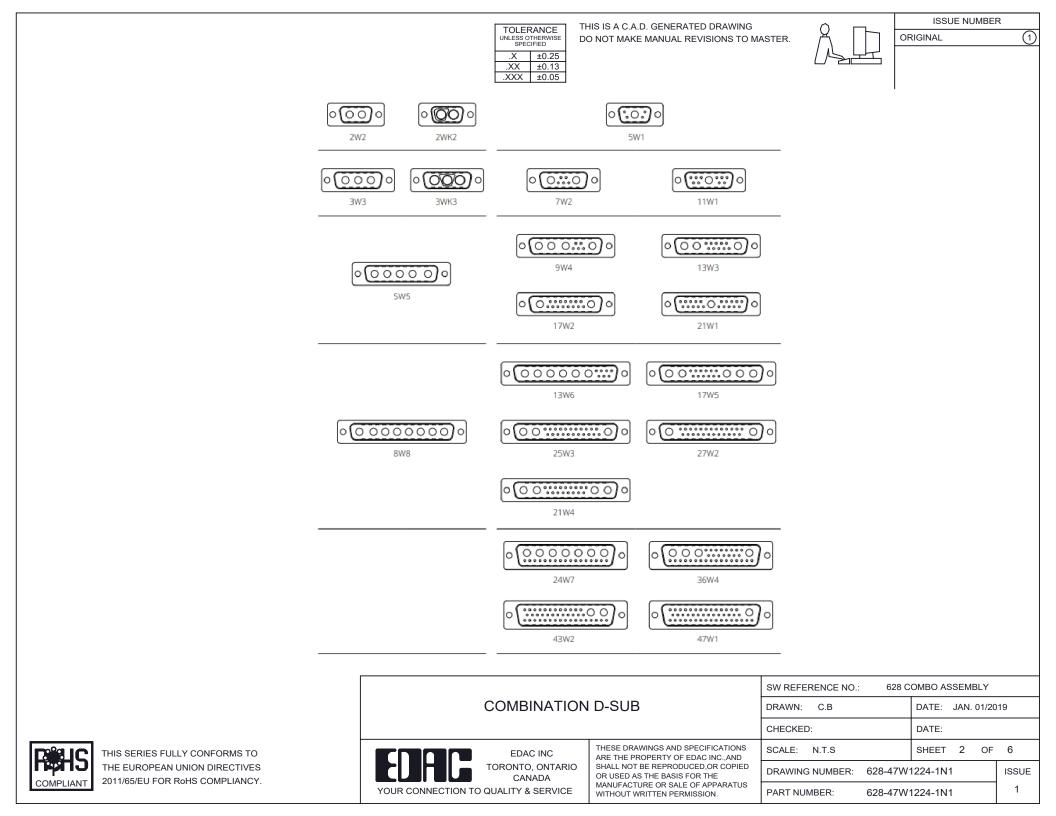
SIGNAL CONTACT CURRENT RATING: 5A PER CONTACT SIGNAL CONTACT RESISTANCE: 10mΩ MAX. INSULATOR RESISTANCE: 5000MΩ min. DIELECTRIC WITHSTANDING VOLTAGE: 1000V AC rms

			SW REFERENCE NO.: 628 COMBO ASSEMBLY			
	COMBINATION	DRAWN: C.B	DATE: JAN. 01/20	19		
			CHECKED:	DATE:		
	EDAC INC	THESE DRAWINGS AND SPECIFICATIONS ARE THE PROPERTY OF EDAC INC.,AND SHALL NOT BE REPRODUCED,OR COPIED OR USED AS THE BASIS FOR THE MANUFACTURE OR SALE OF APPARATUS WITHOUT WRITTEN PERMISSION.	SCALE: (IN C.A.D. 1:1)	SHEET 1 OF	4	
YOUR CO	YOUR CONNECTION TO QUALITY & SERVICE		DRAWING NUMBER: 628-47W	1224-1N1	ISSUE	
			PART NUMBER: 628-47W	1224-1N1	1	





THIS SERIES FULLY CONFORMS TO THE EUROPEAN UNION DIRECTIVES 2011/65/EU FOR RoHS COMPLIANCY.



THIS IS A C.A.D. GENERATED DRAWING TOLERANCE UNLESS OTHERWISE SPECIFIED DO NOT MAKE MANUAL REVISIONS TO MASTER. .X ±0.25 .XX ±0.13 .XXX ±0.05





3W3 / 3WK3

5W1 Male/Female

7W2 Male/Female





(1)

21W4 Male/Female

PART NUMBER:





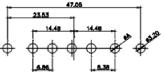
628-47W1224-1N1

		\$ <sup>59</sup> - <b>↓ ↓ 2</b> <i>Π</i>	7.13	2.77	
		11W1 Male/Female	27W2 Male/Femal	e	
47.05 	8W8 Female	33.30 16.65 9.70		63.50 31.75 15.24 ++++++++++++++++++++++++++++++++++++	- Bea
CURRENT RATING 10A / 2.2 20A / 3.3 30A / 3.7 40A / 4.2	<b>⊿34  '  _764 </b> / ØA	17W2 Male/Female	21W1 Male/Femal	e <u>47.05</u> <u>23.63</u> <u>9</u> <u>9</u> <u>9</u> <u>9</u> <u>9</u> <u>9</u> <u>9</u> <u>9</u>	æ
		COMBINATION D-SUB		SW REFERENCE NO.: 628 COMBO ASSEMBLY	
	COMBIN			DATE: JAN. 01/20	)19
		1	CHECKED:	DATE:	
SERIES FULLY CONFORMS TO		ARE THE PROPERTY OF EDAC INC., AND	SCALE: N.T.S	SHEET 3 OF	4
EUROPEAN UNION DIRECTIVES 65/EU FOR R₀HS COMPLIANCY.		A OR USED AS THE BASIS FOR THE	DRAWING NUMBER: 628-47W	1224-1N1	ISSUE
	YOUR CONNECTION TO QUALITY & SE	RVICE MANUFACTURE OR SALE OF APPARATUS	PART NUMBER: 628-47W	1224-1N1	1

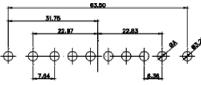
5W5 Male

5W5 Female

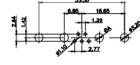
COMPLIANT



8W8 Male



5.30



WITHOUT WRITTEN PERMISSION.

THIS SE THE EU 2011/65/EU FOR RoHS COMPLIANCY.

THIS IS A C.A.D. GENERATED DRAWING TOLERANCE UNLESS OTHERWISE SPECIFIED DO NOT MAKE MANUAL REVISIONS TO MASTER. .X ±0.25







25W3 Male

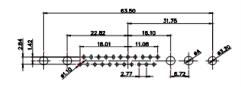








36W4 Female



13W3 Male







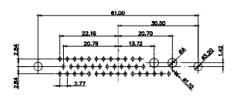




13W6 Male



43W2 Male

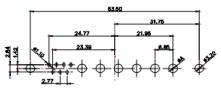




.XX ±0.13 .XXX ±0.05

9W4 Female

13W3 Female





47W1 Female

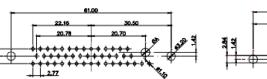


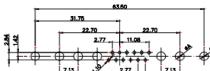
17W5 Male

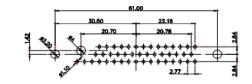
COMPLIANT











		SW REFERENCE NO.: 628 COMBO ASSEMBLY			
	COMBINATION D-SUB		DRAWN: C.B	DATE: JAN. 01/20	)19
			CHECKED:	DATE:	
THIS SERIES FULLY CONFORMS TO	EDAC INC	THESE DRAWINGS AND SPECIFICATIONS ARE THE PROPERTY OF EDAC INC.,AND SHALL NOT BE REPRODUCED,OR COPIED OR USED AS THE BASIS FOR THE MANUFACTURE OR SALE OF APPARATUS WITHOUT WRITTEN PERMISSION.	SCALE: N.T.S	SHEET 4 OF	4
THE EUROPEAN UNION DIRECTIVES 2011/65/EU FOR R₀HS COMPLIANCY.	TORONTO, ONTARIO CANADA		DRAWING NUMBER: 628-47W1224-1N1		ISSUE
	YOUR CONNECTION TO QUALITY & SERVICE		PART NUMBER: 628-47W	1224-1N1	1















