Mounting Option

107-M3-0.5 Metric Threaded Inserts

Contact Detail

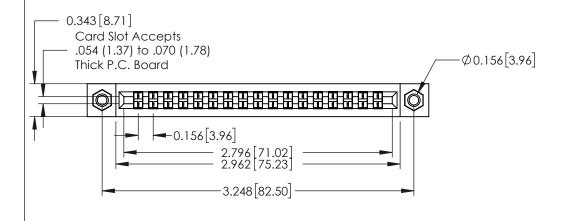
400-Wire Hole .087x.015(2.21x0.38) - Tail LG.=.282(7.16) .156 [3.96] Contact Spacing with Single Centreline Row

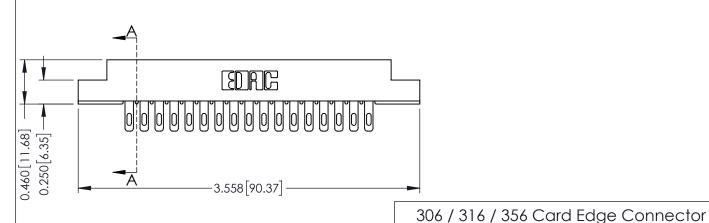
THIS IS A C.A.D. GENERATED DRAWING DO NOT MAKE MANUAL REVISIONS TO MASTER.

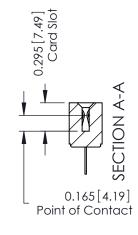


ISSUE NUMBER

ORIGINAL







306 ENG MASTER

DATE: SEPT. 14/09

Part Number: 316-017-400-107

EDAC INC TORONTO, ONTARIO CANADA YOUR CONNECTION TO QUALITY & SERVICE

THESE DRAWINGS AND SPECIFICATIONS ARE THE PROPERTY OF EDAC INC.,AND SHALL NOT BE REPRODUCED, OR COPIED OR USED AS THE BASIS FOR THE MANUFACTURE OR SALE OF APPARATUS WITHOUT WRITTEN PERMISSION.

CHECKED: DATE: OF 2 SCALE: NTS SHEET DRAWING NUMBER **ISSUE**

ACAD REFERENCE NO.

J.LEE

DRAWN:

306 Assembly

See Accompanying Pages for:

Mounting Options

