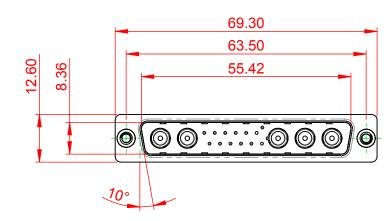
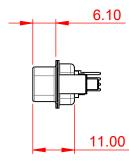


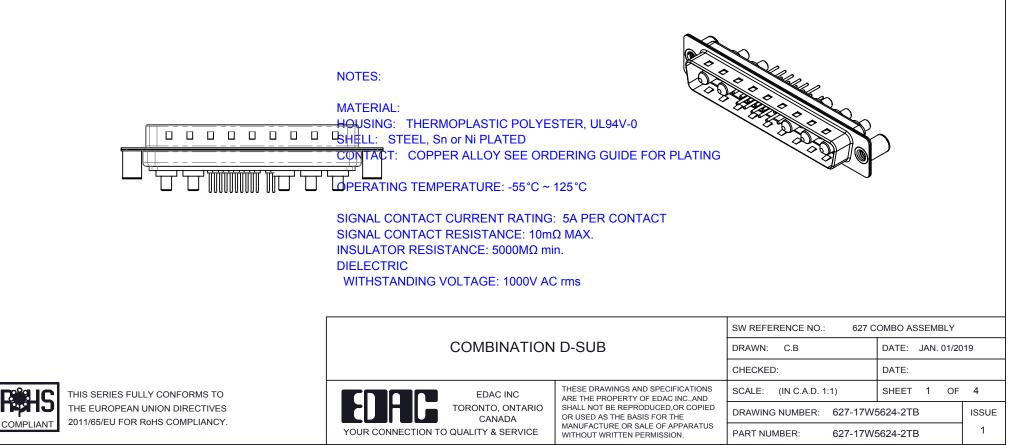
THIS IS A C.A.D. GENERATED DRAWING DO NOT MAKE MANUAL REVISIONS TO MASTER.

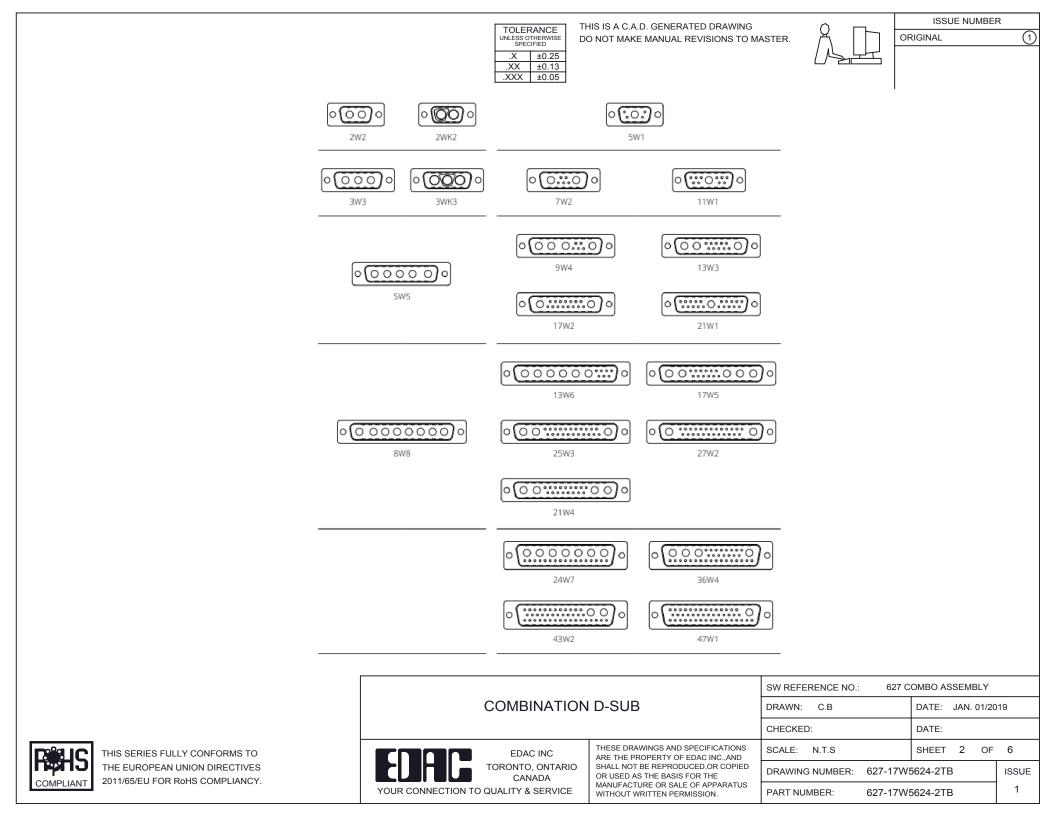
A	

ISSUE NUMBER









THIS IS A C.A.D. GENERATED DRAWING TOLERANCE UNLESS OTHERWISE SPECIFIED DO NOT MAKE MANUAL REVISIONS TO MASTER. .X ±0.25 .XX ±0.13 .XXX ±0.05



2W2 / 2WK2

3W3 / 3WK3



7W2 Male/Female





 $\overline{(1)}$ 

21W4 Male/Female



27W2 Male/Female



21W1 Male/Female

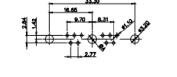
16.6

627 COMBO ASSEMBLY

4 ISSUE

1

5W5 Female	2	8W8 Female	
÷	47.05 23.83 14.49 14.49 90 90 90 90 90 90 90 90 90 9	$ \begin{array}{c}       53.50 \\       \hline       31.75 \\       22.83 \\       \hline       22.87 \\       40 \\       40 \\       40 \\       7.64 \\       7.6$	
			17W2 Male/Female
	CURRENT RATING 10A / 2.2 20A / 3.3 30A / 3.7 40A / 4.2	β/ ΦΑ	47.05 23.53 13.85 13.85 14 14 14 14 14 14 14 14 14 14 14 14 14
		COMBI	NATION D-SUB
	THIS SERIES FULLY CONFORMS TO THE EUROPEAN UNION DIRECTIVES 2011/65/EU FOR RoHS COMPLIANCY.	EDAC EDAC TORONTO, YOUR CONNECTION TO QUALITY & S	ARE THE PROPERTY OF EL SHALL NOT BE REPRODUC OR USED AS THE BASIS FO MANUFACTURE OR SALE O

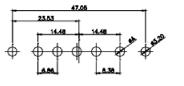


EDAC INC TORONTO, ONTARIO CANADA ON TO QUALITY & SERVICE	THESE DRAWINGS AND SPECI ARE THE PROPERTY OF EDAC SHALL NOT BE REPRODUCED, OR USED AS THE BASIS FOR T MANUFACTURE OR SALE OF A WITHOUT WRITTEN PERMISSIC

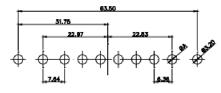
	DRAWN: C.B		DATE:	JAN.	01/20	19
	CHECKED:		DATE:			
CIFICATIONS	SCALE: N.T.S		SHEET	3	OF	4
D,OR COPIED	DRAWING NUMBER:	627-17W5624-2TB				IS
APPARATUS SION.	PART NUMBER:	627-17W5	5624-2TE	3		

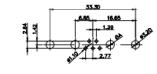
SW REFERENCE NO .:

5W5 Male



8W8 Male





11W1 Male/Female

 
 TOLERANCE UNLESS OTHERWISE
 THIS IS A C.A.D. GENERATED DRAWING DO NOT MAKE MANUAL REVISIONS TO MASTER.

 .X
 ±0.25





9W4 Male



25W3 Male



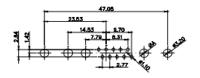




36W4 Female



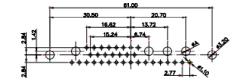
13W3 Male



36W4 Male



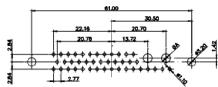




13W6 Male



43W2 Male



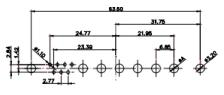


17W5 Female

.XX ±0.13 .XXX ±0.05

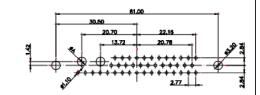
9W4 Female

13W3 Female





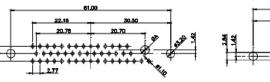
47W1 Female




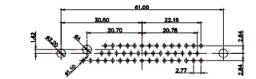
17W5 Male



47W1 Male







	COMBINATION D-SUB		SW REFERENCE NO.: 627 COMBO ASSEMBLY			
			DRAWN: C.B	DATE: JAN. 01/20	19	
			CHECKED:	DATE:		
ONFORMS TO	EDAC INC	THESE DRAWINGS AND SPECIFICATIONS ARE THE PROPERTY OF EDAC INCAND	SCALE: N.T.S	SHEET 4 OF	4	
N DIRECTIVES COMPLIANCY.	YOUR CONNECTION TO QUALITY & SERVICE	SHALL NOT BE REPRODUCED, OR COPIED OR USED AS THE BASIS FOR THE MANUFACTURE OR SALE OF APPARATUS WITHOUT WRITTEN PERMISSION.	DRAWING NUMBER: 627-17W	/5624-2TB	ISSUE	
			PART NUMBER: 627-17W	/5624-2TB	1	

