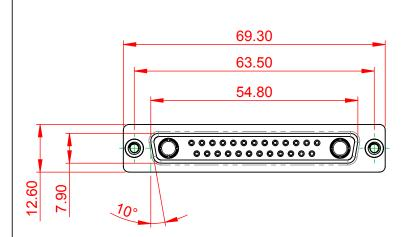


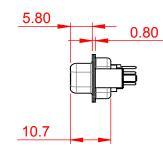
THIS IS A C.A.D. GENERATED DRAWING DO NOT MAKE MANUAL REVISIONS TO MASTER.

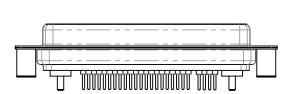


**ISSUE NUMBER** ORIGINAL

(1)







NOTES:

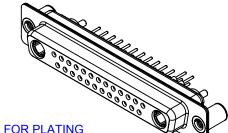
MATERIAL:

HOUSING: THERMOPLASTIC POLYESTER, UL94V-0 SHELL: STEEL, Sn or Ni PLATED CONTACT: COPPER ALLOY SEE ORDERING GUIDE FOR PLATING

OPERATING TEMPERATURE: -55°C ~ 125°C

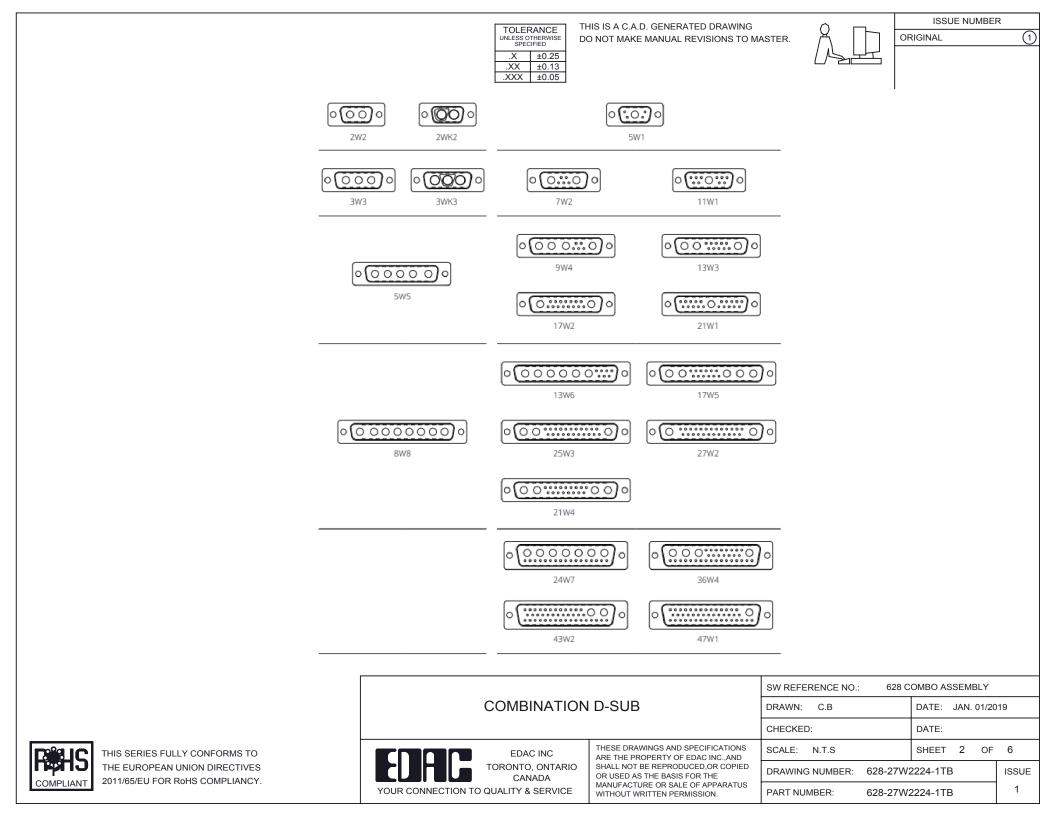
SIGNAL CONTACT CURRENT RATING: 5A PER CONTACT SIGNAL CONTACT RESISTANCE: 10mQ MAX. INSULATOR RESISTANCE: 5000MΩ min. DIELECTRIC WITHSTANDING VOLTAGE: 1000V AC rms

|    |                                      |   | SW REFERENCE NO.: 628 COMBO ASSEMBLY |            |       |  |
|----|--------------------------------------|---|--------------------------------------|------------|-------|--|
|    | COMBINATION                          | DRAWN: C.B  | DATE: JAN. 01/20                     | 19         |       |  |
|    |                                      |   | CHECKED:                             | DATE:      |       |  |
|    | EDAC INC                             | THESE DRAWINGS AND SPECIFICATIONS<br>ARE THE PROPERTY OF EDAC INC.,AND  | SCALE: (IN C.A.D. 1:1)               | SHEET 1 OF | 4     |  |
| YC | YOUR CONNECTION TO QUALITY & SERVICE | SHALL NOT BE REPRODUCED, OR COPIED<br>OR USED AS THE BASIS FOR THE<br>MANUFACTURE OR SALE OF APPARATUS<br>WITHOUT WRITTEN PERMISSION. | DRAWING NUMBER: 628-27W2224-1TB      |            | ISSUE |  |
|    |                                      |   | PART NUMBER: 628-27W                 | 2224-1TB   | 1     |  |





THIS SERIES FULLY CONFORMS TO THE EUROPEAN UNION DIRECTIVES 2011/65/EU FOR RoHS COMPLIANCY.



THIS IS A C.A.D. GENERATED DRAWING TOLERANCE UNLESS OTHERWISE SPECIFIED DO NOT MAKE MANUAL REVISIONS TO MASTER. .X ±0.25 .XX ±0.13 .XXX ±0.05



 $\overline{(1)}$ 

2W2 / 2WK2

3W3 / 3WK3

5W1 Male/Female

7W2 Male/Female





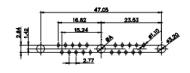
21W4 Male/Female



27W2 Male/Female



21W1 Male/Female

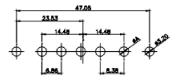


|                                      | SW REFERENCE NO.: 628 COMBO ASSEMBLY  |                         |            |       |
|--------------------------------------|---|-------------------------|------------|-------|
| COMBINATION                          | DRAWN: C.B  | DATE: JAN. 01/20        | 19         |       |
|                                      | CHECKED:  | DATE:                   |            |       |
| EDAC INC                             | THESE DRAWINGS AND SPECIFICATIONS<br>ARE THE PROPERTY OF EDAC INCAND  | SCALE: N.T.S            | SHEET 3 OF | 4     |
| TORONTO, ONTARIO<br>CANADA           | SHALL NOT BE REPRODUCED, OR COPIED<br>OR USED AS THE BASIS FOR THE<br>MANUFACTURE OR SALE OF APPARATUS<br>WITHOUT WRITTEN PERMISSION. | DRAWING NUMBER: 628-27W | 2224-1TB   | ISSUE |
| YOUR CONNECTION TO QUALITY & SERVICE |   | PART NUMBER: 628-27W    | 2224-1TB   | 1     |

5W5 Male

5W5 Female

COMPLIANT

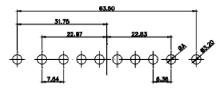


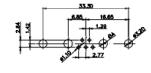
47.00

23.53

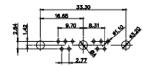
8W8 Male

8W8 Female



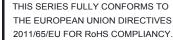


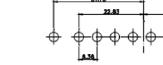
11W1 Male/Female



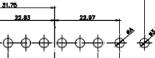
## 17W2 Male/Female

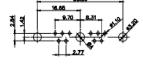
THIS SERIES FULLY CONFORMS TO





CURRENT RATING / ØA 10A / 2.2 20A / 3.3 30A / 3.7 40A / 4.2





THIS IS A C.A.D. GENERATED DRAWING TOLERANCE UNLESS OTHERWISE SPECIFIED DO NOT MAKE MANUAL REVISIONS TO MASTER. .X ±0.25





9W4 Male



25W3 Male



47.02 23.53 14.51 9.70 7.79 김 영



36W4 Female



13W3 Male





20.70 30.50 13.72 16.62 김 의





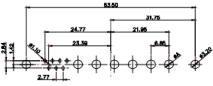
13W6 Male



43W2 Male







43W2 Female

47W1 Female

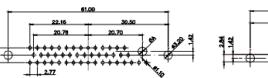


17W5 Male

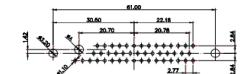
COMPLIANT











|  |                                      |  | SW REFERENCE NO.: 628 COMBO ASSEMBLY |            |       |
|--|--------------------------------------|--|--------------------------------------|------------|-------|
|  | COMBINATION                          | DRAWN: C.B   | DATE: JAN. 01/20                     | 19         |       |
|  |                                      |  | CHECKED:                             | DATE:      |       |
| THIS SERIES FULLY CONFORMS TO                                    | EDAC INC                             | THESE DRAWINGS AND SPECIFICATIONS<br>ARE THE PROPERTY OF EDAC INC., AND<br>SHALL NOT BE REPRODUCED, OR COPIED<br>OR USED AS THE BASIS FOR THE<br>MANUFACTURE OR SALE OF APPARATUS<br>WITHOUT WRITTEN PERMISSION. | SCALE: N.T.S                         | SHEET 4 OF | 4     |
| THE EUROPEAN UNION DIRECTIVES<br>2011/65/EU FOR RoHS COMPLIANCY. | TORONTO, ONTARIO<br>CANADA           |  | DRAWING NUMBER: 628-27W2224-1TB      |            | ISSUE |
|  | YOUR CONNECTION TO QUALITY & SERVICE |  | PART NUMBER: 628-27W                 | 2224-1TB   | 1     |

.XX ±0.13 .XXX ±0.05

9W4 Female

13W3 Female

17W5 Female