

# POWER TRANSFORMER Chassis Mount: International Series

## **VPL16-600**

#### Electrical Specifications (@25C)

- 1. Maximum Power: 10.0VA
- 2. Input Voltage Series: 230VAC @ 50/60Hz, Parallel: 115VAC@ 50/60Hz
- 3. Output Voltage Series1: 16.0V CT@ 0.630A, Parallel2: 8.0V @ 1.260A
- 4. Voltage Regulation: 20% TYP @ full load to no load
- 5. Hipot: 3500VAC between primary to secondary and windings to core.



#### **Construction:**

Dual winding construction with an insulated shroud, both made of a high temperature material that exceeds UL flammability requirements. Shrouds are provided over the connections of the leads to the windings on both primary and secondary coils. Devices are designed with a minimum of 6mm creepage distance between the primary and secondary and are manufactured with a Class B (130°C) insulation system.

#### **Agency Files:**

UL File: E65390, UL 5085-1 and 3 (formerly UL1585), Class 2/3 cUL: File E65390, For Canadian Use (CSA 22.2, No.66.1-06 and No.66.3-06) TUV Certificate No.: R72103639, EN60950, Information Technology





| Dimensions: |   |  | Units: In inches |   |   |  |
|-------------|---|--|------------------|---|---|--|
|             | - |  |                  | _ | _ |  |

| Α     | В     | С     | D     | Е    | F     |
|-------|-------|-------|-------|------|-------|
| 1.750 | 2.812 | 1.750 | 2.375 | 8.00 | 0.187 |

Weight: 0.7 lbs.

### Connections<sup>3</sup>:

Input: Series – BLK to BLU, Jumper WHT to BRN

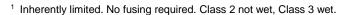
Parallel - BLK to BLU, Jumper BLK to BRN and WHT to BLU

Output: Series - RED to GRY, Jumper YEL to VIO

Parallel - RED to GRY, Jumper RED to VIO and YEL to GRY

**RoHS Compliance:** As of manufacturing date February 2016, all standard products meet the requirements of 2015/863/EU, known as the RoHS 3 initiative.

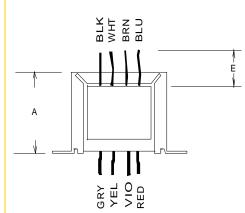
\* Upon printing, this document is considered "uncontrolled". Please contact Triad Magnetics' website for the most current version.

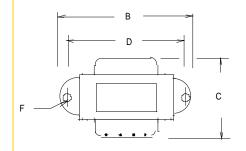


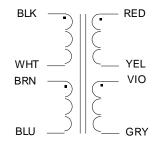
<sup>&</sup>lt;sup>2</sup> Inherently limited. No fusing required. Class 2.

Web: www.TriadMagnetics.com Phone 951-277-0757 Fax 951-277-2757

460 Harley Knox Blvd. Perris, California 92571







**SCHEMATIC** 

Publish Date: June 3, 2019

<sup>&</sup>lt;sup>3</sup> Primary and secondary windings are designed to be connected in series or parallel. Winding are not intended to be used independently.