Mounting Option
.116 (2.95) I.D. Floating Eyelets

Contact Detail

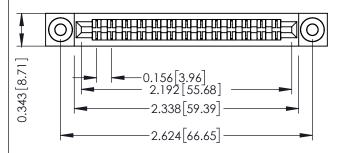
Extender Board Bend (Code 400 Contacts)
.156 [3.96] Contact Spacing x .200 [5.08] Row Spacing

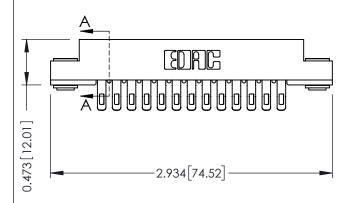
THIS IS A C.A.D. GENERATED DRAWING DO NOT MAKE MANUAL REVISIONS TO MAS

CR.

1220E MOMBER

ORIGINAL





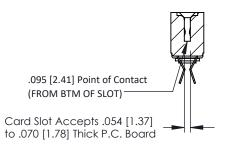
See Accompanying Pages for:

- Contact Bend Details
- Mounting Options

SECTION A-A

307 ENG MASTER
DATE: AUG. 11/09

SHEET 1 OF 3



J.LEE

307 Assembly

NTS

307 / 357 Card Edge Connector			AC
Part Number: 307-026-455-203			DF
FUIT NUTIDEL. 307-026-433-203			CH
		THESE DRAWINGS AND SPECIFICATIONS ARE THE PROPERTY OF EDAC INCAND	SC
TORONTO, CAN		SHALL NOT BE REPRODUCED,OR COPIED OR USED AS THE BASIS FOR THE	DF
YOUR CONNECTION TO QUALITY &	SERVICE	MANUFACTURE OR SALE OF APPARATUS	



