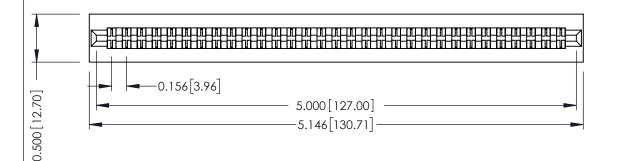
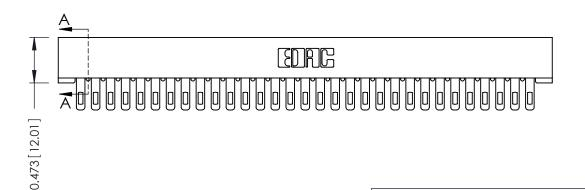
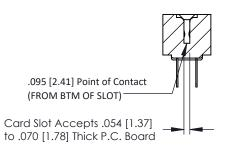
Mounting Option No Mounting Lugs **Contact Detail**

Wire Hole .087x.013(2.21x0.33) - Tail LG .282(7.16) .156 [3.96] Contact Spacing x .200 [5.08] Row Spacing





SECTION A-A



See Accompanying Pages for:

- **Contact Bend Details**
- **Mounting Options**

307 / 357 Card Edge Connector Part Number: 357-062-500-201

YOUR CONNECTION TO QUALITY & SERVICE

307 ENG MASTER DATE: AUG. 11/09 J.LEE NTS SHEET 1 OF 3 307 Assembly



